## flyscreens



Live protected. Live better.



- the company
- 05 the company
- 06 why choosing Effezeta System?
- 09 our idea of a flyscreen
- 10 top products.



## pleated line

- 22 sincropliss
- synchronised controlled opening and compact footprint
- 24 colomba l controlled lateral opening
- 26 colomba v
- controlled vertical opening and compact footprint

and compact footprint

- 28 colomba sole luna
- combined darkening and flyscreen use and compact footprint
- 30 picoplis
  - lateral with retractable guide and compact footprint
- 2 plissè
- lateral with retractable guide for large dimensions



7

### 36 aries

vertical with spring and brush

### 38 aries self block

vertical with spring, brush and expansion fastening

### 40 laries

lateral with spring and brush

### 42 aries / laries soft

vertical/lateral with spring and controlled opening

### 44 caries

vertical with spring-chain and brush

### 46 ara

vertical with spring and windproof buttons

### 48 tara press up

vertical with spring, windproof buttons and pressure opening

### 50 idra

lateral with spring and windproof buttons

### 52 leo

vertical with chain and windproof buttons

### 54 Piuma® v

vertical with telescopic spring and anti-gust windproof system

### 6 Mega®

lateral with windproof system and retractable mobile guide

### 58 scenipro

lateral with retractable mobile guide

### 60 picoscenica

lateral with retractable mobile guide and compact footprint

### 62 Oltre® V

vertical with windproof zip for large dimensions

### 64 Oltre® L

lateral and corner with windproof zip for large dimensions



### 68 recessed kit

recessed kits and solutions

### 72 apus

vertical and lateral spring-loaded flyscreen with brush and built in kit

### lince

74 vertical and lateral spring-loaded flyscreen with windproof buttons and built in kit

### auriga

**76** vertical and lateral spring-loaded flyscreen with recessed brush

### moon

**78** vertical spring-loaded flyscreen with recessed windproof buttons

### perseo

vertical chain flyscreen

79 with recessed windproof buttons

### aguila

lateral spring-loaded flyscreen 80 with recessed windproof buttons

### recessed Mega®

recessed systems for Mega®

### 82 recessed scenipro

recessed systems for scenipro

### 84 recessed plissè

recessed systems for plissè

### 85 recessed Colomba

recessed systems for Colomba

86



### 90 sagittario

fixed panel

### 92 capricorno

hinged door

### 94 freccia/freccia slide

flyscreen with up-and-down panels and sliding mechanism

98 smart home and home automation

100 motorised flyscreens

102 taking measurements

102 glossary of accessories and options

103 showcase tools

104 nets and sheets

106 aluminium colour palette

110 fastening profiles and tubulars



### The company

Effezeta System was founded in 1999 as a craft business in the small southern Italy village of Sant'Angelo d'Alife (Caserta). Today, the company is a large industrial business, competitive on the market both nationally and internationally. The company has evolved over time, always operating according to the same belief: feeling comfortable where one lives or works is fundamental to experience that environment at its best.

This is why our goal is to help enhance any living space with signature products that can meet the needs of different people and adapt to a wide variety of environments. We are constantly investing in R&D to produce the best products and to keep up with the constant changes that, with increasing frequency, affect daily life.

Those that today are great enterprises, yesterday were nothing more than small ideas brought forth with courage and tenacity.

### **Vision**

For over 20 years, Effezeta System has been pursuing a single goal: offering modern and functional design solutions to improve people's lives.

### **Mission**

We specialise in protection systems against insects, pests, pollen, sun and heat. In particular, we manufacture flyscreens, roller blinds, filter systems, darkening and technical interior blinds.

 $oldsymbol{4}$ 



### Why choosing Effezeta System?



**Custom-made products** 



More than 50 flyscreen models



More than 25 colours available



**Customised solutions** 



**Repair Service** 



**Smart and motorised products** 



Free quotes



Products tested one by one



**Customer care** 



Short delivery times



Extensive sales network



**Cutting-edge technologies** 

### **Made in Italy**

We use exclusively Italian raw materials. Made in Italy, especially appreciated by international customers, is a guarantee of quality.

### **Safety**



Safety, in the sense of protection from insects, pollen, sun and heat, is our ability to offer a product that increases the level of comfort for everyone.

### **Know how**



We offer a highly qualified, young, dynamic and knowledgeable team in every department of our company: from production to logistics, sales network and customer service.

### **Sustainability**



Ours are sustainable products. Aluminium is a 100% and infinitely recyclable raw material. In our factories, the machines are electric and are operated with energy generated by a photovoltaic system.

### **Research and Innovation**



We have specialised consultants who carry out intensive research and experimentation to offer increasingly innovative solutions to meet tomorrow's challenges.

### Commercial network across the country



- 1 manufacturing site in Lombardy
- 1 manufacturing site in Lazio a whole fleet of drivers, dealers and agents across the nation

### Internationality



For years, the company has strengthened its international presence by developing business relations, particularly in Europe, Africa and America.

### **Certified quality**



All our products bear the European Conformity Mark (EC), which guarantees the consumer that the product complies with European Community regulations throughout its manufacturing cycle.
Istituto Giordano is a technical body at the forefront of Product Testing, Certification, Research and Design and it carries out the certification of our products.

LegnoLegno is the national consortium of window and door manufacturers. Being a member means being part of a large chain of companies in the window and door sector.









### Our idea of a flyscreen

A flyscreen today is a signature product in its own right, combining technology, aesthetics and functionality. Choosing to install or replace a flyscreen means choosing to improve the level of well-being and protection in everyday living environments.

Effezeta System offers solutions designed and tested to meet market demand and the needs of consumers, combining technology and experience, constant research and quality of raw materials, extensive customisation possibilities, both in terms of style and functionality, and constant customer care.

light
air
design
customisation
wellness
protection
functionality

### **Not just flyscreens**

Choosing Effezeta System allows you to add to your window frame a wide variety of protection systems, not only to solve problems caused by insects, but also to protect against heat and weather agents, and to better manage ventilation, light, privacy, security and thermal insulation.

technology

Meet all your window frame needs with our

roller shutters sunshades technical interior blinds and outdoor tents



## There is only one "feather" that withstands the wind: Piuma

Piuma® is one of the most innovative projects from our development team: a wrap-around flyscreen with an effective and technological *wind-gust-proof* system.

This ultralight net is as light as a feather, but durable and with high visibility. It is equipped with a system that allows the net to move freely yet to be extremely resilient to external stresses.

The model is full optional, equipped with of Press Up opening, Slow System for a secure winding and telescopic guides.







### Protects more Resists more

Mega-protection, mega-resistance, and mega-comfort for one of our most popular products: a lateral-sliding flyscreen with a retractable track guide and windproof system. It is called Mega® because of its imposing appearance and sturdiness, not only in terms of wind resistance but also solidity, structural stability and the ability to cover large openings while retaining a modern and elegant look. Mega® won the Oscar del Serramento Italiano, organised by Guida Finestra, as the top ranked product in 2021.



**Product Winner 2021** 







## The only one with synchronised movement

Sincropliss is an exclusive flyscreen, patented by Effezeta System, with simultaneous movement that allows both doors to be operated with a single command. In 2018, it was one of the Innovation Prize finalists at the R+T event of Stuttgart.











### Beyond the possible. Beyond measures.

Oltre® V is a vertical wrap-around protection system for large openings with a highly resistant windproof zip. Particularly suitable for large rooms, pergolas, or verandas, it allows choosing the screening system to meet a variety of requirements: ultra-strong Fabrinet net, darkening or filtering fabric, or clear PVC fabric. Customisable through the choice of winch or motor drive system, it also offers the possibility of recessed profiles.







### Beyond the possible. Beyond measures.

Oltre® L is a high-tech wrap-around flyscreen that covers large areas and can also create corner openings. Oltre® L can reach up to 4.5 metres per door, 9 metres on two doors. It is a unique product: guides with top and bottom zips; controlled opening to stop the flyscreen in any position and a floor profile of just 12.5 mm. The handle is integrated into the profile to ensure an elegant yet functional design.





## pleated line



22 sincropliss

synchronised controlled opening and compact footprint

24 colomba l

controlled lateral opening and compact footprint

26 colomba v

controlled vertical opening and compact footprint

28 colomba sole luna

combined darkening and flyscreen use and compact footprint

30 picoplis

lateral with retractable guide and compact footprint

32 plissè

lateral with retractable guide for large dimensions











pleated double door flyscreen synchronised central opening



**OPENING OF THE** 

**TWO DOORS WITH** 

**ONE COMMAND** 



### **STANDARD FEATURES**

Pleated black net 15 mm

Synchronised and controlled central opening Compact footprint 18 mm

5 mm double-sided adhesive guide on bottom Suitable for large dimensions

Offset in height

The flyscreen is supplied **ALREADY SET** 

### Pleated net

Coloured pleated net	••••
Pleated filtering fabric	••••
Pleated darkening fabric	••••

Compatible recessed profiles



## sincropliss revers Flyscreen opening synchronised with central net package

### WHEN ORDERING

Dimensions must be provided in mm, specifying the base and then height and type of measurement provided.

COMPLETED MEASUREMENT: the flyscreen will have the same dimensions as those ordered

SPAN MEASUREMENT: the flyscreen will be supplied with 2 mm less on the base and height than the opening dimensions.


Offsetting: 9 mm in height

RECOMMI	NDED	DIMEN	SIONS	(mm)
Ci	L/min	H/min	L/max	H/max
Sincropliss	500	600	6000	3000
Sincropliss	L/min	H/min	L/max	H/max
Revers	500	600	3000	3000

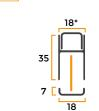


Net packag	e size a	ccording	to ope	ning (m	m)
Opening (L)	500	600	800	1000	1400
Package (P)	80	85	88	90	95
Opening (L)	1500	1600	2000	2500	3000
Package (P)	100	105	105	125	150

FOOTPRINT (mm)







### **VARIANTS**

\*22 mm fixed top guide









with compensator

Fixed top guide

### colomba L

Pleated flyscreen with opening laterally controlled and compact footprint

### STANDARD FEATURES

Pleated black net 15 mm

Compact footprint 18 mm

5 mm double-sided adhesive guide on bottom

Handle bar stationary in any position

Offset in height

The flyscreen is supplied **ALREADY SET** 









### $\bullet \, \bullet$ Pleated net $\bullet \circ \circ \bullet \bullet$ Coloured pleated net Pleated filtering fabric $\bullet \circ \circ \bullet$ Pleated darkening fabric $\bullet \circ \circ \circ$

Compatible recessed profiles

### **VARIANTS**


Bayonet coupling with compensator profile

Fixed top guide





reverse colomba Central net package



multiverse colomba Doors in sequence

### WHEN ORDERING

Dimensions must be provided in mm, specifying the base and then height and type of measurement provided.

COMPLETED MEASUREMENT: the flyscreen will have the same dimensions as those ordered (maximum footprint).

SPAN MEASUREMENT: the flyscreen will be supplied with 2 mm less on the base and height than the opening dimensions.

Offsetting: 9 mm in height



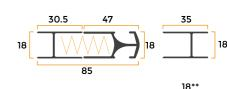
Net packag	e size a	ccording	g to ope	ning (m	m)
Opening (L)	500	600	800	1000	1400
Package (P)	80	85	88	90	95
Opening (L)	1500	1600	2000	2500	3000
Package (P)	100	105	105	125	150

### RECOMMENDED DIMENSIONS (in mm

Colomba L	L/min	H/min	L/max	H/max
Colomba L	400	500	3000	3000
Colomba	L/min	H/min	L/max	H/max
Double	800	500	6000	3000
Colomba	L/min	H/min	L/max	H/max
Reverse	400	500	3000	3000
Colomba	L/min	H/min	L/max	H/max
Multiverse	800	500	6000	3000

For double door versions, also make sure that each door meets the recommended single door dimensions; specify off-centre opening when ordering, if desired.

### **FOOTPRINT (mm)**



### **VARIANTS**

\*28.3 mmbayonet coupling with compensator profile

\*\*22 mm with fixed top guide









### Colomba V

Pleated flyscreen with opening vertically controlled and compact footprint



### **STANDARD FEATURES**

Pleated black net 15 mm

Compact footprint 18 mm

Handle bar stationary in any position

The flyscreen is supplied **ALREADY SET** 

### **VARIANTS**

Velcro installation

Special nets and fabrics on request	
Pleated net	
Coloured pleated net	•••

Coloured pleated net	••••
Pleated filtering fabric	••••
Pleated darkening fabric	••••

Compatible recessed profiles

Rod for vertical opening Available in two sizes: 41.5 cm - 100 cm



Please specify the desired size; if no information is provided, the 41.5 cm version will be supplied.

### **Colombra V reverse** with Velcro

Central net package and Velcro installation for support. Supplied as standard with darkening drape.

### WHEN ORDERING

Dimensions must be provided in mm, specifying base by height and type of measurement supplied.

**COMPLETED MEASUREMENT:** the flyscreen will have the same dimensions as those

SPAN MEASUREMENT: the flyscreenwill be supplied with 2 mm less on the base and height than the opening dimensions.



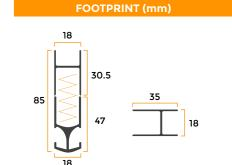
	Net packag	e size a	ccording	g to ope	ning (m	m)
	Opening (L)	500	600	800	1000	1400
	Package (P)	80	85	88	90	95
Ī	Opening (L)	1500	1600	2000	2500	3000
	Package (P)	100	105	105	125	150

RI	ECOMMEN	NDED D	IMENS	IONS (i	n mm)
		L/min	H/min	L/max	H/max
	Colomba V	400	500	1600	2500

500

1600

400









Pleated flyscreen with darkening fabric, controlledopening, and compact footprint

### STANDARD FEATURES

Pleated net and darkening fabric

Net/fabric fold 15 mm

Compact footprint 18 mm

Handle bar stationary in any position

Offset in height\*

The flyscreen is supplied ALREADY SET



Special nets and fabrics on request	
Pleated net	••
Coloured pleated net	••••
Pleated filtering fabric	••••
Pleated darkening fabric	••••

Optional on request
Compatible recessed profiles
Rod for vertical opening Available in two sizes: 41.5 cm - 100 cm
•

Specify the desired size, if no information is provided, the 41.5 cm version will be supplied



### WHEN ORDERING

Dimensions must be provided in mm, specifying base by height and type of measurement supplied.

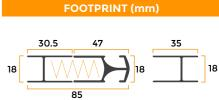
**COMPLETED MEASUREMENT:** the flyscreen will have the same dimensions as those ordered (maximum footprint).

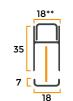
**SPAN MEASUREMENT:** the flyscreen will be supplied with 2 mm less on the base and height than the opening dimensions.

### Offsetting

9 mm in height only for the version with lateral opening\*

RECOMME	NDED D	IMENS	IONS (i	n mm)
Colomba	L/min	H/min	L/max	H/max
Sole Luna V	400	500	1600	2200
Colomba	L/min	H/min	L/max	H/max
Sole Luna L	400	500	2200	2300
















### picoplis

Lateral-opening pleated flyscreen with retractable mobile guide and compact footprint

### STANDARD FEATURES

Pleated black net 15 mm
No bottom rail and locking profile
Handle bar stationary in any position
Retractable guide with fluorescent insert
Out-of-square offset

### **VARIANTS**

Installation with double-sided adhesive tape (optional on request)





↔		

Pleated net	••
Coloured pleated net	••••
Pleated filtering fabric	••••
Pleated darkening fabric	••••

### Optional on request

Double-sided adhesive striker
Floor guide with double-sided adhesive tape
Losthar handla



### WHEN ORDERING

### Dimensions must be provided in mm, specifying base by height and type of measurement supplied.

The flyscreen will have the same dimensions as those ordered (maximum footprint). The flyscreen will have 3 mm less on the base and height than the opening dimensions.

### Offsets

-3 mm /+ 12 mm in height and max. 7 mm in width.

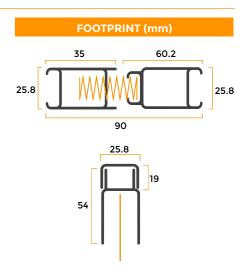
With max. striker of 15 mm in width.

### RECOMMENDED DIMENSIONS (in mm)

Di	L/min	H/min	L/max	H/max
Picoplis	400	500	1800	3000
Picoplis	L/min	H/min	L/max	H/max
Double	800	500	3600	3000

IMPORTANT! The height must always exceed the width by 10 cm .

For double door versions, also make sure that each door meets the recommended single door dimensions; specify off-centre opening when ordering, if desired.



### **Aluminium Colours**



Minimum dimensions may not be combined with maximum dimensions at all times. The recommended dimensions were taken with a standard net. For dimensions that can be created using special fabrics and nets, please consult the company. The warranty is void if applications exceeding the recommended dimensions are requested.





### plissè

Pleated flyscreen with controlled lateral opening with retractable mobile guide

### STANDARD FEATURES

Pleated black net 20 mm

Walk-on floor guide in PVC

Double track chain

Black handle

Suitable for large dimensions

### **VARIANTS**

### Pleated follow-on doors

Pleated flyscreen with two or three follow-on doors with controlled lateral opening with retractable mobile guide









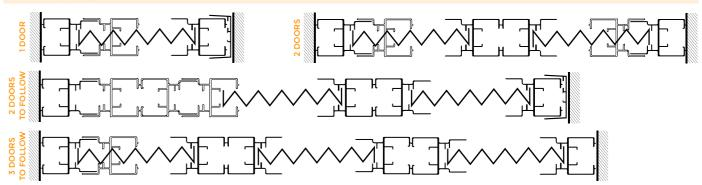
 $\bullet \, \bullet$ 

Pleated net

Compatible recessed profiles



plissè double Double door



### WHEN ORDERING

Dimensions must be provided in mm, specifying the base and then height and type of measurement provided.

**COMPLETED MEASUREMENT:** the flyscreen will have the same dimensions as those ordered (maximum footprint).

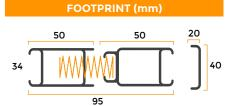
SPAN MEASUREMENT: the flyscreen will be supplied 2 mm less on the base and height than the opening dimensions.



IMPORTANT! The height must always exceed the width by 20 cm.

For double door versions, also ensure that each door meets the recommended single door dimensions; specify off-centre opening when ordering, if desired. For dimensions that can be manufactured with follow-on doors, please contact the company.

For widths greater than 1600 mm, it is advisable to request a net reinforcement at the time of ordering.





47\* mm considering the footprint of the caps

59\* mm taking into account the dimensions of the plastic handles

### **Aluminium Colours**



Minimum dimensions may not be combined with maximum dimensions at all times. The recommended dimensions were taken with a standard net. For dimensions that can be created using special fabrics and nets, please consult the company. The warranty is void if applications exceeding the recommended dimensions are requested.

# wrap-around line



### ) | 3

**36 aries** vertical with spring and brush

- 38 aries self block
  - vertical with spring, brush and expansion fastening
- 40 laries

lateral with spring and brush

- **42 aries / laries** soft vertical/lateral with spring and controlled opening
- **44 caries** vertical with spring-chain and brush
- 6 ara vertical with spring and windproof buttons
- **48 tara press up**vertical with spring, windproof buttons and pressure opening
- lateral with spring and windproof buttons
- **52 leo** vertical with chain and windproof buttons
- 54 Piuma® v
  vertical with telescopic spring
  and anti-gust windproof system
- **56 Mega®**lateral with windproof system and retractable mobile guide
- 58 scenipro lateral with retractable mobile guide
- 60 picoscenica lateral with retractable mobile guide and compact footprint
- **62 Oltre® V**vertical with windproof zip for large dimensions
- **64 Oltre® L**lateral and corner with windproof zip for large dimensions





FASTENING NET WITH CO-EXTRUDED SYSTEM

### aries

Spring-loaded flyscreen with vertical winding and brush

### **STANDARD FEATURES 42**

Grey glass fibre net

Net fastening with co-extruded system

### **STANDARD FEATURES 32**

Bettervue grey fibreglass net

Fastening with iron clips

### **VARIANTS**

Aries 42 with caps
Telescopic caps
for offsetting


Aries 32/42 Fast Push-button handle Aries 42 Press Up Handle for pressurecontrolled opening

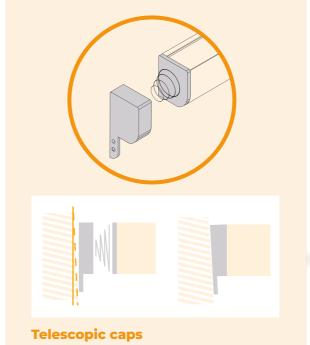
Aries front fastening Set-up for front fastening















Aries front fastening
Set-up for front fastening

Aries Press UP
Pressure-assisted opening









**Adjustable feet** 

Aries Fast
Push-button handle opening

### WHEN ORDERING

Dimensions must be provided in mm, specifying base by height and type of measurement supplied.

**COMPLETED MEASUREMENT:** the flyscreen will have the same dimensions as those ordered (maximum footprint).

**SPAN MEASUREMENT:** the flyscreen will be supplied with 2 mm less on the base and height than the opening dimensions.

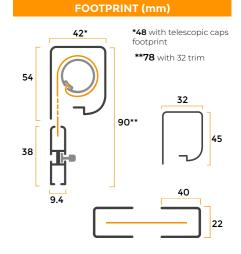
### Offsetting

In the version with caps max. 9 mm per side in width.

With adjustable feet max. 6 mm in height.

For the Aries 32 version, the exclusive use of the Bettervue net is recommended. In case of special requirements please contact the company.

RECOMME	NDED [	IMENS	IONS (i	in mm)
	L/min	H/min	L/max	H/max
Aries 42	400	500	1600	2500
	L/min	H/min	L/max	H/max
Aries 32	400	500	1600	1600





Minimum dimensions may not be combined with maximum dimensions at all times. The recommended dimensions were taken with a standard net. For dimensions that can be created using special fabrics and nets, please consult the company. The warranty is void if applications exceeding the recommended dimensions are requested.

36

wrap-around line - brush







### aries self block

Vertical flyscreen with spring brush and expansion fastening

### STANDARD FEATURES

Grey glass fibre net

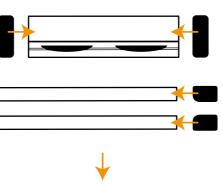
Lateral guides with brush

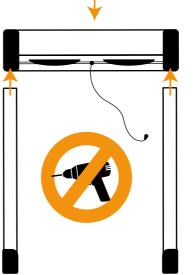
Set-up for installation without holes






Special nets and fabrics	on request	
Fibreglass net ••	Fabrinet	••
Two-tone net	Bettervue net	••
Lookout net	Tuffscreen net	
Sunox antibacterial net	Darkening	
Anti-pollen net	Filtering	0
Optional on request		
Windproof brush		
Slow System		
Positioning template		







### WHEN ORDERING

Dimensions must be provided in mm, specifying base by height and type of measurement supplied.

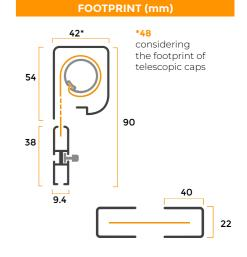
**COMPLETED MEASUREMENT:** the flyscreen will have the same dimensions as those ordered (maximum footprint).

**SPAN MEASUREMENT:** the flyscreen will be supplied with 2 mm **less** on the base and height than the opening dimensions.

### Offsetting

Max. 9 mm per side in width. Max. 9 mm in height.

RECOMMEN	NDED D	IMENS	IONS (i	n mm)
Aries	L/min	H/min	L/max	H/max
Self Block	(00	500	1600	2500





Minimum dimensions may not be combined with maximum dimensions at all times. The recommended dimensions were taken with a standard net. For dimensions that can be created using special fabrics and nets, please consult the company. The warranty is void if applications exceeding the recommended dimensions are requested.



















Power lift kit with brush insert







### laries

Spring-loaded flyscreen with lateral winding with brush

### **STANDARD FEATURES 42**

Grey glass fibre net

Net fastening with co-extruded system

Box fastening clips

### **STANDARD FEATURES 32**

Bettervue Grey fibreglass net
Fastening with iron clips

### **VARIANTS**

Laries 42 with caps
Telescopic caps for offsetting

Laries 42/32 with hooks Lock with hooks



Special nets and fabrics on request

Fibreglass net

Two-tone net

Anti-pollen net

Clipless fastening 42

Windproof brush 42/32

Adjustable feet 42/32

Rods and accessories

Power lift kit 42

Sunox antibacterial net

Optional on request

Lookout net



Fabrinet

Bettervue net

Tuffscreen net

Positioning template 42/32

Reinforced handle bar 42/32

Slow System 42/32

Darkening

Filtering



_	

 $\bullet \bullet$ 

 $\bullet \, \bullet$ 

 $\bullet \circ \circ \bullet \circ$ 

### WHEN ORDERING Dimensions must be pro

Dimensions must be provided in mm, specifying base by height and type of measurement supplied.

**COMPLETED MEASUREMENT:** the flyscreen will have the same dimensions as those ordered (maximum footprint).

**SPAN MEASUREMENT:** the flyscreen will be supplied with 2 mm less on the base and height than the opening dimensions.

### Offsetting

In the version with caps max 9 mm in height. The spring is only applied to the top head

For the Laries 32 version, the exclusive use of the Bettervue net is recommended. If the case of special requirements, please contact the company.

RECOMME	NDED [	IMENS	IONS (i	n mm)
Laulaa (O	L/min	H/min	L/max	H/max
Laries 42	400	500	1600	2500
Laries 42	L/min	H/min	L/max	H/max
Double	800	500	3000	2500
	L/min	H/min	L/max	H/max
Laries 32	400	500	1400	2300
Laries 32	L/min	H/min	L/max	H/max
Double	800	500	2600	2300

For double door versions, make sure that each door complies with the recommended single door dimensions. Specify off-centre opening when ordering, if desired. Unless otherwise specified, the flyscreen will be manufactured with the box on the left (inside view).

## 42\* 90\*\* 90\*\* 90,4 29 45 45 45 45 45 45 47 48\* mm considering the footprint of the telescopic caps sternal double handle \*\*\*78 with 32 trim Not in stock

### **Aluminium Colours**



Minimum dimensions may not be combined with maximum dimensions at all times. The recommended dimensions were taken with a standard net. For dimensions that can be created using special fabrics and nets, please consult the company. The warranty is void if applications exceeding the recommended dimensions are requested.





### aries/laries soft

Spring-loaded flyscreen with brush and controlled opening

### **STANDARD FEATURES**

Grey glass fibre net
Guides with brush
Net fastening with co-extruded system
Handle bar stationary in any position
Fastening clip for lateral box

Rods and accessories

42	32	1	$\leftrightarrow$	

Fibreglass net	Fabrinet	••
Two-tone net	Bettervue net	••
Lookout net	Tuffscreen net	
Sunox antibacterial net	Darkening	••••
Anti-pollen net	Filtering	0
Optional on request		
Positioning template		
Windproof brush		
Box fastening clip for ve	rtical system	
Lift kit for vertical syster		



### WHEN ORDERING

Dimensions must be provided in mm, specifying base by height and type of measurement supplied.

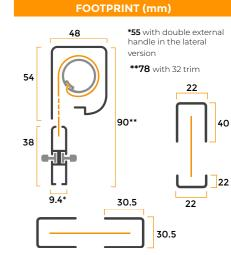
**COMPLETED MEASUREMENT:** the flyscreen will have the same dimensions as those ordered (maximum footprint).

**SPAN MEASUREMENT:** the flyscreen will be supplied with 2 mm **less** on the base and height than the opening dimensions.

For a version with size 32 box, contact the company to assess feasibility.

RECOMMENDED DIMENSIONS (in mm)					
Aries Soft	L/min	H/min	L/max	H/max	
	400	500	1600	1600	
Laries Soft	L/min	H/min	L/max	H/max	
	400	500	1400	2500	
Laries Soft	L/min	H/min	L/max	H/max	
Double	800	500	2800	2500	

For double door versions, make sure that each door complies with the recommended single door dimensions. Specify off-centre opening when ordering, if desired. Unless otherwise specified, the flyscreen will be manufactured with the box on the left (inside view).











### caries

Spring-chain winding flyscreen

### STANDARD FEATURES

Grey glass fibre net

Spring - chain system

Rods and accessories

Lateral guides with brush

ı	42 L
ı	42 J



Special nets and fabrics on request			
Fibreglass net	Fabrinet	••	
Two-tone net	Bettervue net	••	
Lookout net	Tuffscreen net		
Sunox antibacterial net	Darkening	••••	
Anti-pollen net	Filtering	0	
Optional on request			
Box fastening clips			
Windproof brush			
Positioning template			
Dual internal-external control			

vertical winding and brush



### WHEN ORDERING

Dimensions must be provided in mm, specifying base by height and type of measurement supplied.

**COMPLETED MEASUREMENT:** the flyscreen will have the same dimensions as those ordered (maximum footprint).

**SPAN MEASUREMENT:** the flyscreen will be supplied with 2 mm less on the base and height than the opening dimensions.

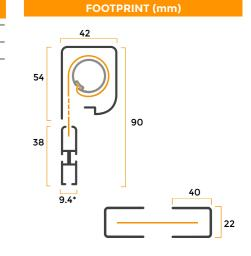
Specify the side of the chain drive (inside view), if not specified it will be applied on the right hand side (inside view)

**IMPORTANT**! If the height is greater than the width in such a way that more weight is required to enable operation, an external black ballast will be applied.

## SOLUTION **LOWER ATTACHMENT** SOLUTION **WITH MAGNET** Windproof brush

**INTERNAL BALLAST** 

RECOMMENDED DIMENSIONS (in mm) L/min H/min L/max H/max 400 500 1600 2600



### **Aluminium Colours**



Minimum dimensions may not be combined with maximum dimensions at all times. The recommended dimensions were taken with a standard net. For dimensions that can be created using special fabrics and nets, please consult the company. The warranty is void if applications exceeding the recommended dimensions are requested.






**NET WITH CO-EXTRUDED** SYSTEM



**GUIDES WITH UPPER SLEEVES** 



**WINDPROOF BUTTONS ON NET EDGE** 



Spring-loaded flyscreen with vertical winding and buttons on the net edge

### STANDARD FEATURES

Grey glass fibre net	
Welded and riveted net	
Windproof buttons at net edge	

### **VARIANTS**

### Fara

Ratchet handle

Telescopic guides for mounting in openings slightly out-of-square



Fibreglass net

Two-tone net

Anti-pollen net

Fastening clip

Slow System

Sunox antibacterial net

Lookout net



Fabrinet

Bettervue net

Tuffscreen net

Darkening

Filtering

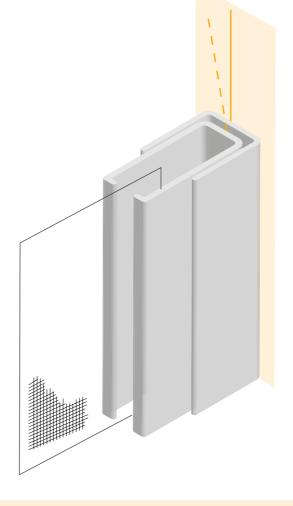


1

 $\bullet \bullet$ 

 $\bullet \, \bullet$ 

 $\bullet \circ \circ \bullet \circ$ 







Push-button handle



Telescopic system

Box fastening clips

Guide fastening clips

### WHEN ORDERING

Dimensions must be provided in mm, specifying base by height and type of measurement supplied.

**COMPLETED MEASUREMENT: the** flyscreen will be delivered with the same dimensions as those ordered (maximum footprint).

ARA SPAN MEASUREMENT: the flyscreen will be supplied with 2 mm less on the base and height than the opening dimensions.

TARA SPAN MEASUREMENT: the flyscreen will be supplied with 3 m less on the guides and 6 mm less on the box than the opening dimensions.

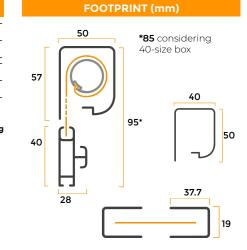
Unless otherwise specified, the flyscreen will be manufactured with a 50 mm box.

### **RECOMMENDED DIMENSIONS (in mm**

Ara/Fara/	L/min	H/min	L/max	H/max
Tara 50	400	500	1800	2600
Ara/Fara/	L/min	H/min	L/max	H/max
Tara 40	400	500	1600	1400

Maximum dimensions that can be manufactured using fabrics filtering/darkening:

Ara 50: L/max 1500 mm - H/max 1700 mm Ara 40: L/max 1500 mm - H/max 1200 mm



### **Aluminium Colours**



Minimum dimensions may not be combined with maximum dimensions at all times. The recommended dimensions were taken with a standard net. For dimensions that can be created using special fabrics and nets, please consult the company. The warranty is void if applications exceeding the recommended dimensions are requested.

46

wrap-around line - buttons








**NET WITH CO-EXTRUDED SYSTEM** 





**WINDPROOF BUTTONS ON NET EDGE** 

### tara press up

Telescopic spring-loaded vertical winding flyscreen with buttons on the net edge and easy push-to-open opening





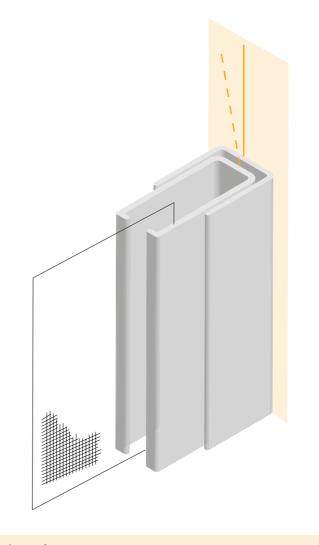




### STANDARD FEATURES

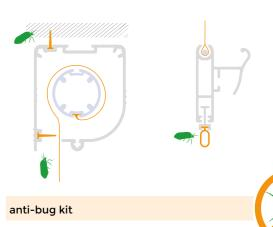
Grey glass fibre net
Welded and riveted net
Windproof buttons at net edge
Easy opening with pressure system
Telescopic guides
Slow System

Fibreglass net	Fabrinet •
Two-tone net	Bettervue net
Lookout net	Tuffscreen net
Sunox antibacterial net	Darkening ••••
Anti-pollen net	Filtering
Optional on request	
Fastening clip	





### PRESSURE-ASSISTED OPENING



### Telescopic system

### WHEN ORDERING

Dimensions must be provided in mm, specifying base by height and type of measurement supplied.

COMPLETED MEASUREMENT: the flyscreen will be delivered with the same dimensions as those ordered (maximum footprint).

**SPAN MEASUREMENT:** the flyscreen will be supplied with 3 mm less on the height and 6 mm less on the width than the opening dimensions.

Unless otherwise specified, the flyscreen will be manufactured with a 50 mm box.

Maximum dimensions that can be manufactured

400

Tara Press Up

40

RECOMMENDED DIMENSIONS (in mm)

H/min L/max H/max

L/min H/min L/max H/max

1800 2600

1600 1400

using filtering/darkening fabrics:

**Tara Press Up 50:** L/max 1500 mm - H/max 1700 mm **Tara Press Up 40:** L/max 1500 mm - H/max 1200 mm

50	* <b>95</b> considering a 40-size box
57	108*
40	50
28	36
	18

FOOTPRINT (mm)



Minimum dimensions may not be combined with maximum dimensions at all times. The recommended dimensions were taken with a standard net. For dimensions that can be created using special fabrics and nets, please consult the company. The warranty is void if applications exceeding the recommended dimensions are requested.








**FASTENING NET** WITH **CO-EXTRUDED SYSTEM** 

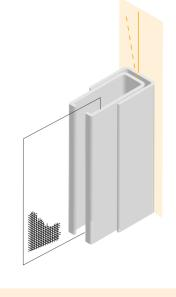


**TOP GUIDE WITH SLEEVE** 

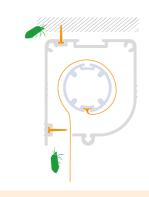


**WINDPROOF BUTTONS ON NET EDGE** 





### Telescopic system



anti-bug kit



### idra

Spring-loaded flyscreen with lateral winding and buttons on the net edge

### STANDARD FEATURES

Grey glass fibre net	
Welded and riveted net	
Windproof buttons at net edge	

### **VARIANTS**

Telescopic top guide for mounting in openings that are slightly out-of-square

### Idra with hooks

Attachment with hooks











Special nets and fabric	s on request
Fibreglass net	Fabrinet ••
Two-tone net	Bettervue net ••
Lookout net	Tuffscreen net
Sunox antibacterial net	Darkening •••••
Anti-pollen net	Filtering
Optional on request	
Anti-bug kit	
Clip	
Slow System	

### WHEN ORDERING

Double door

Dimensions must be provided in mm, specifying base by height and type of measurement supplied.

**COMPLETED MEASUREMENT: the flyscreen** will be delivered with the same dimensions as those ordered (maximum footprint).

IDRA SPAN MEASUREMENT: the flyscreen will be supplied with 2 mm less on the base and height than the opening dimensions.

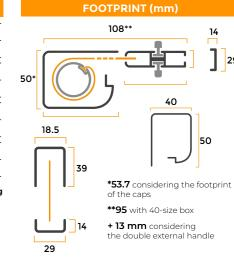
TIDRA SPAN MEASUREMENT: the flyscreen will be supplied with 4 mm less on the base and height than the opening dimensions.

The low guide is supplied in silver colour as standard. For double door versions, make sure that each door complies with the recommended single door dimensions. Specify off-centre opening when ordering, if desired. Unless otherwise specified, the flyscreen will be manufactured with a 50-size box on the left hand side (inside view).

RECOMME	NDED [	IMENS	IONS (i	in mm)
Idra 50	L/min	H/min	L/max	H/max
Idra 50	400	500	1600	2500
F.1.1 F0	L/min	H/min	L/max	H/max
Eridano 50	800	500	3200	2500
	L/min	H/min	L/max	H/max
Idra 40	400	500	1500	2500
	L/min	H/min	L/max	H/max
Eridano 40	800	500	3000	2500

Maximum dimensions that can be manufactured using fabrics filtering/darkening:

Idra 50: L/max 900 mm - H/max 2300 mm Eridano 50: L/max 1800 mm - H/max 2300 Idra 40: L/max 800 mm - H/max 2300 mm Eridano 40: L/max 1600 mm - H/max 2300 mm



### **Aluminium Colours**








FASTENING NET WITH CO-EXTRUDED SYSTEM



GUIDES WITH UPPER SLEEVES



WINDPROOF BUTTONS ON NET EDGE



vertical winding chain flyscreen with buttons on the net edge





### STANDARD FEATURES

Grey glass fibre net	
Welded and riveted net	
Windproof buttons at net edge	

### **VARIANTS**

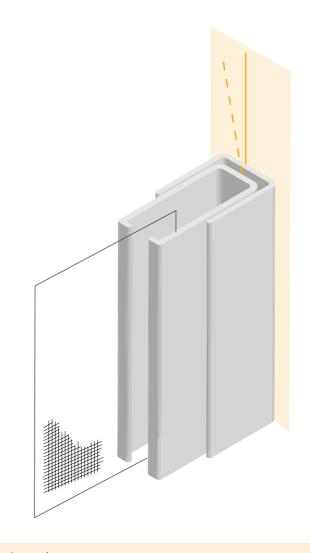
### Leo I

Telescopic guides for mounting in openings slightly out-of-square

Special nets and fabrics on request			
Fibreglass net ••	Fabrinet ••		
Two-tone net	Bettervue net ••		
Lookout net	Tuffscreen net		
Sunox antibacterial net	Darkening •••••		
Anti-pollen net	Filtering O•		
Optional on request			

Dual external control

Fastening clips





Guide fastening clips



Telescopic system

Box fastening clips

### WHEN ORDERING

Dimensions must be provided in mm, specifying base by height and type of measurement supplied.

**COMPLETED MEASUREMENT:** the flyscreen will be delivered with the same dimensions as those ordered (maximum footprint).

**SPAN MEASUREMENT:** the flyscreen will be supplied with 2 mm less on the base and height than the opening dimensions.

Specify the side of the chain drive (inside view), if not specified it will be applied on the right hand side.

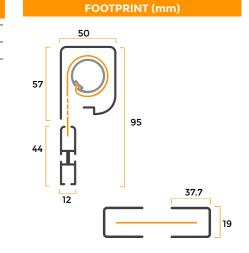
### RECOMMENDED DIMENSIONS (in mm)

	L/min	H/min	L/max	H/max
Leo	400	500	1600	2600

Maximum sizes that can be manufactured using darkening fabrics:

Leo: L/max 1500 mm - H/max 2200 mm

Maximum sizes that can be manufactured with filtering fabrics:
Leo: L/max 1500 mm - H/max 1800 mm





Minimum dimensions may not be combined with maximum dimensions at all times. The recommended dimensions were taken with a standard net. For dimensions that can be created using special fabrics and nets, please consult the company. The warranty is void if applications exceeding the recommended dimensions are requested.

wrap-around line - buttons









Telescopic spring-loaded flyscreen with vertical winding and windproof system

50

### STANDARD FEATURES

Bettervue high visibility black net

Windproof system anti-gust

Telescopic guides

Slow System

Easy opening with pressure system

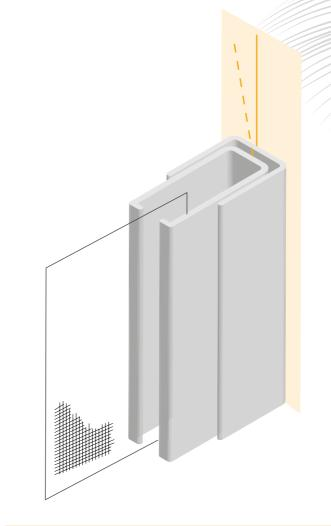
Special nets and fabrics on request

Bettervue net

Optional on request

Box fastening clips

anti-bug kit



Anti-gust windproof system

Telescopic lateral guides and high-visibility net combined in an anti-gust system designed and tested to withstand wind.





Telescopic system

Box fastening clips

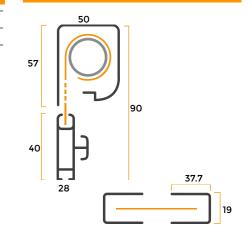
### WHEN ORDERING

Dimensions must be provided in mm, specifying base by height and type of measurement supplied.

**COMPLETED MEASUREMENT:** the flyscreen will be delivered with the same dimensions as those ordered (maximum footprint).

**SPAN MEASUREMENT:** the flyscreen will be supplied with 3 mm less on the height and 6 mm less on the width than the opening dimensions.

RECOMMEN	NDED D	IMENS	IONS (i	n mm)
P!	L/min	H/min	L/max	H/max
Piuma® V	400	500	1500	1400



FOOTPRINT (mm)



Minimum dimensions may not be combined with maximum dimensions at all times. The recommended dimensions were taken with a standard net. For dimensions that can be created using special fabrics and nets, please consult the company. The warranty is void if applications exceeding the recommended dimensions are requested.





WITH
CO-EXTRUDED
SYSTEM



Brushed tracks



Windproof system net No Out



Misaligned net



Dimensions must be provided in mm, specifying base by height and type of measurement supplied.

 RECOMMENDED DIMENSIONS (in mm)

 Mega®

 L/min
 H/min
 L/max
 H/max

 400
 500
 2000
 3000

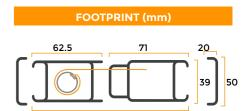
 Mega® Double

 L/min
 H/min
 L/max
 H/max

 800
 500
 4000
 3000

**IMPORTANT!** The height must exceed the width by at least 10 cm.

For double door versions, also make sure that each door meets the recommended single door dimensions; specify off-centre opening when ordering, if desired.



50 53 mm considering the upper caps

## 

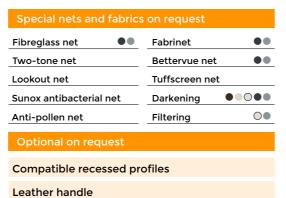
Minimum dimensions may not be combined with maximum dimensions at all times. The recommended dimensions were taken with a standard net. For dimensions that can be created using special fabrics and nets, please consult the company. The warranty is void if applications exceeding the recommended dimensions are requested.

### Controlled lateral winding windproof flyscreen with retractable mobile guide

### STANDARD FEATURES

MEGA

Grey glass fibre net
Wind brush in the tracks
Walk-on floor guide in PVC
Profiles with magnetic attachment
Handle bar stationary in any position
No Out net windproof system



Installation with double-sided adhesive tape

Mega® Double Double door

COMPLETED MEASUREMENT: the flyscreen will have the same dimensions as those ordered (maximum footprint).

SPAN MEASUREMENT: the flyscreen will be supplied with 2 mm less on the base and height than the opening dimensions.

White accessories

supplied as standard on aluminium colours White 9010.

Fabrinet

Bettervue net

Tuffscreen net
ial net

Darkening

Filtering

Aluminium Colours

Mega®

Mega®


Double

Mega® Double

IMPORTANT:
width by at leader of the properties of the pr









### scenipro

Controlled lateral winding flyscreen with retractable mobile guide

### **STANDARD FEATURES**

Fibradass	nat
<b>Fibreglass</b>	net

No bottom rail and locking profile

Box with 45° brush

Handle bar stationary in any position

Guides with windproof system

Retractable guide with fluorescent insert

Out-of-square offset

### **VARIANTS**

Installation with double-sided adhesive tape Front installation (the kit supplied also allows front installation)





		<b> </b>	Ц	
ets and fabric	s on reque	st		

### Fibreglass net Fabrinet $\bullet \, \bullet$ Two-tone net Bettervue net Lookout net Tuffscreen net $\bullet \circ \circ \bullet \circ$ Sunox antibacterial net Darkening Anti-pollen net Filtering

Double-sided adhesive striker

Floor guide with double-sided adhesive tape

Leather handle

Compatible recessed profiles



### WHEN ORDERING

Dimensions must be provided in mm, specifying base by height and type of measurement supplied.

**COMPLETED MEASUREMENT: the** flyscreen will be delivered with the same dimensions as those ordered (maximum footprint).

**SPAN MEASUREMENT:** the flyscreen will be supplied with 3 mm less on the base and height than the opening dimensions.

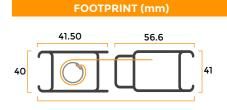
-3 mm /+ 12 mm in height and max. 7 mm

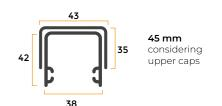
With max. striker 15 mm in width.

RECOMMENDED DIMENSIONS (in mm)				
Cassinus	L/min	H/min	L/max	H/max
Scenipro	400	500	2000	3000
Scenipro	L/min	H/min	L/max	H/max
Double	800	500	4000	3000

**IMPORTANT!** The height must always exceed by 8 cm the width.

For double door versions, also make sure that each door meets the recommended single door dimensions; specify off-centre opening when ordering, if desired.














### picoscenica

Controlled lateral winding flyscreen with retractable guide and compact footprint







Bettervue Grey fibreglass net

No bottom rail and locking profile

Handle bar stationary in any position

Guides with windproof system

Retractable guide with fluorescent insert

Out-of-square offset

### **VARIANTS**

Installation with double-sided adhesive tape

Special nets and fabrics on request

Bettervue net

### Optional on request

Double-sided adhesive striker

Floor guide with double-sided adhesive tape

Wall-flush gaskets for out-of-square offsetting

Leather handle



### WHEN ORDERING

Dimensions must be provided in mm, specifying base by height and type of measurement supplied.

**COMPLETED MEASUREMENT:** the flyscreen will be delivered with the same dimensions as those ordered (maximum footprint).

**SPAN MEASUREMENT:** the flyscreen will be supplied with 3 mm less on the base and height than the opening dimensions.

### Offsets

-3 mm/+ 12 mm in height and max. 7 mm in width. With max. striker of 15 mm in width.

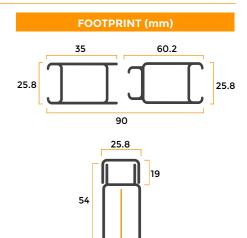
RECOMMENDED DIMENSIONS (in mm)

L/min H/min L/max H/max

<b>D</b> i	L/min	H/min	L/max	H/max
Picoscenica	400	500	1380	2800
Picoscenica	L/min	H/min	L/max	H/max

**IMPORTANT!** The height must always exceed the width by 10 cm.

For double door versions, also make sure that each door meets the recommended single door dimensions; specify off-centre opening when ordering, if desired.



### **Aluminium Colours**



White 9010 soft Brown mix

Metallised iron grey

Grey mix

Brown mix

Copper-red

Copper-red

Copper-red

Copper-red

Copper-red

Walnut Cherry red rough

Walnut Cherry red rough

Walnut Cherry red natural

Medium Walnut natural

Dark walnut natural

Renolit Clear

Wood

Minimum dimensions may not be combined with maximum dimensions at all times. The recommended dimensions were taken with a standard net. For dimensions that can be created using special fabrics and nets, please consult the company. The warranty is void if applications exceeding the recommended dimensions are requested.

60

/ Not in stock







Vertical flyscreen with windproof zip for large dimensions

### **STANDARD FEATURES**

Ultra-durable Tuffscreen net **Self-supporting** Easy installation Welded windproof zip Ceiling box fastening brackets Openable box 103

### **VARIANTS**

anti-bending springs

Winch

Motor



Fabrinet

Cristal





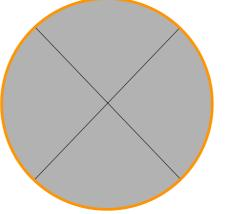
 $\bigcirc \bullet$ 

Windproof zip

••	Darkening	••••
fabrics	on request	

Filtering

Optional on request
Mechanical motor
Radio-controlled motor
5-channel radio-control
16-channel radio-control







anti-bending springs









### WHEN ORDERING

Dimensions must be provided in mm, specifying base by height and type of measurement supplied.

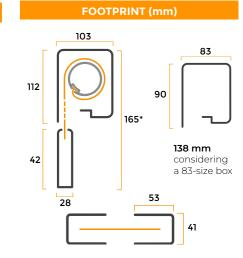
**COMPLETED MEASUREMENT: the** flyscreen will be delivered with the same dimensions as those ordered (maximum footprint).

SPAN MEASUREMENT: the flyscreen will be supplied with 2 mm less on the base and height than the opening dimensions.

Specify motor side or winch side. In information is not provided, the installation side of the winch or motor will be the right hand side

In case of motorised version specify the type of motor.

RECOMME	NDED D	IMENS	IONS (i	n mm)
Over® V 83	L/min	H/min	L/max	H/max
winch	600	700	2800	2400
Over® V 83	L/min	H/min	L/max	H/max
motor	670	700	2800	2400
Over® V 103	L/min	H/min	L/max	H/max
winch	600	700	4500	3000
0	L/min	H/min	L/max	H/max
Over® V 103 motor	820	700	4500	3000




















Lateral flyscreen with windproof zip for large dimensions

### **STANDARD FEATURES**

**Ultra-strong Strong Net** 

Windproof zip

Large openings

Drive-over lower guide

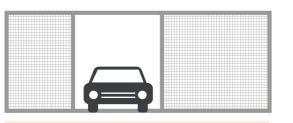
Ultra-strong Strong Net

Drive-over lower guide

### **VARIANTS**

Double opening

Angular opening







### WHEN ORDERING

Dimensions must be provided in mm, specifying base by height and type of measurement supplied.

**COMPLETED MEASUREMENT: the** flyscreen will be delivered with the same dimensions as those ordered (maximum footprint).

**SPAN MEASUREMENT:** the flyscreen will be supplied with 2 mm less on the base and height than the opening dimensions.

For the corner opening specify the internal  $\,$ view according to the following A/B diagram

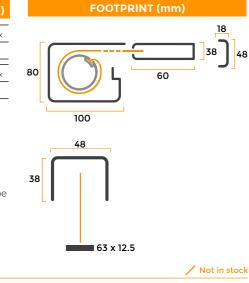


RECOMMENDED DIMENSIONS (III IIIIII)				
Oltre® L	L/min	H/min	L/max	H/max
	600	800	4500	3000
Oltre® L Double	L/min	H/min	L/max	H/max
	1200	800	9000	3000

to the recommended measurements for the Oltre® L for each door. each door meets the recommended single door dimensions; specify off-centre opening

In the corner-opening version, please refer

For double door versions, also make sure that and box position when ordering, if desired.
Unless otherwise specified, the flyscreen will be manufactured with the box on the left (inside



### **Aluminium Colours**

# recessed systems



system

cessed

### 68 recessed kit

recessed kits and solutions

vertical and lateral spring-loaded flyscreens with brush and recessed kit

vertical and lateral spring-loaded flyscreen with windproof buttons and recessed kit

### **76** auriga

vertical and lateral spring-loaded flyscreen with recessed brush

### 78 moon

vertical spring-loaded flyscreen with recessed windproof buttons

### 79 perseo

vertical chain flyscreen with recessed windproof buttons

### 80 aquila

Lateral spring-loaded flyscreen with recessed windproof buttons

### 82 recessed Mega®

recessed systems for Mega®

### 84 recessed scenipro

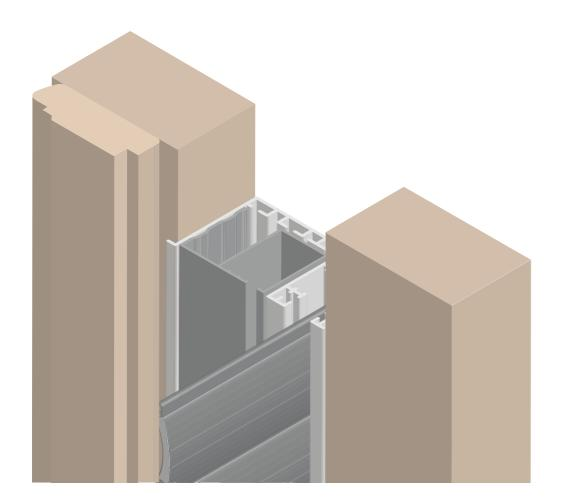
recessed systems for scenipro

**85 recessed plissè** recessed systems for plissè

### 86 recessed Colomba

recessed systems for Colomba

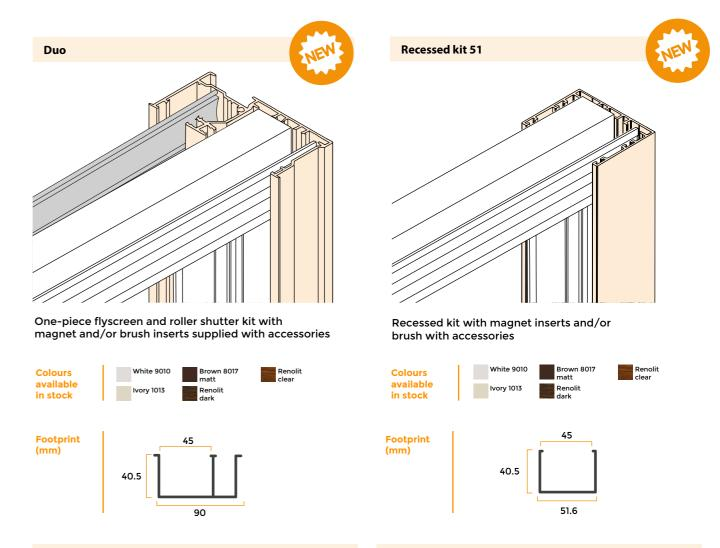
### recessed systems



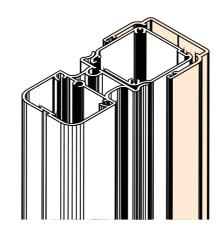


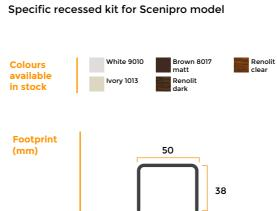
The main feature that differentiates them from other products is both practical and aesthetic. The flyscreen profiles are recessed within the walls that form the perimeter of the opening and this is why they are also called retractable flyscreens. In this manner, the profiles are concealed and there is perfect integration with roller shutters and blinds.

Below is a list of available recessed profiles.

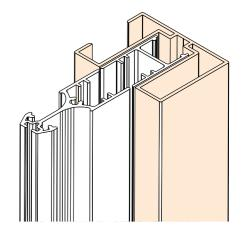


### **Recessed Scenipro 50**

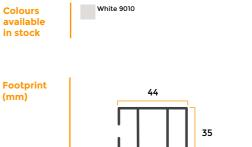


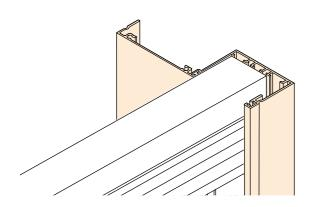


Colomba Adapter - Sincropliss

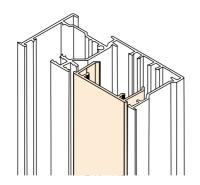


Adapter guide for Colomba - Sincropliss profiles for use alone or in combination with other recessed kits.



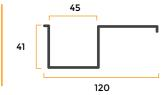


Recessed kit with spacer suitable for windows fitted with shutters

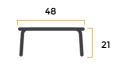


Closing profile for use when the flyscreen installation is not to be completed

Footprin (mm)







### The flyscreen and guides can be ordered separately

### Full

### Flyscreen with recessed kit

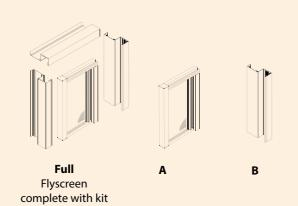
The flyscreen model will be supplied with the chosen kit plus accessories (if applicable).

### **A** (flyscreen only)

The chosen flyscreen model will be supplied ready for recessed mounting, but without a recessed kit. In the case of version A, it is advisable to specify which recessed kit set-up is preferred or whether guides are already in use.

### **B** (recessed kit only)

Only the chosen kit with recessed set-up plus accessories (if applicable) will be supplied. If known, you should specify for which model of flyscreen you wish to set up the recessed system.



### Flyscreens with recessed kit of your choice

Product	Туре	recessed kit	Вох	Orientations
Apus Full Duo	brush	Duo	45	V - L - Double
Apus Full Ghost	brush	Ghost	45	V - L - Double
Apus Full 51	brush	51	45	V - L - Double
Lince Full Duo	Buttons	Duo	45	V - L - Double
Lince Full Ghost	Buttons	Ghost	45	V - L - Double
Lince Full 51	Buttons	51	45	V - L - Double

### Only flyscreens set-up for the recessed kit, supplied without kit (if known, please specify which recessed kit you wish to set-up or if guides are already in use)

Product	Туре	Вох	Orientations
Apus A Duo	brush	45	V - L - Double
Apus A Ghost	brush	45	V - L - Double
Apus A 51	brush	45	V - L - Double
Lince A Duo	Buttons	45	V - L - Double
Lince A Ghost	Buttons	45	V - L - Double
Lince A 51	Buttons	45	V - L - Double

### Recessed kit only (specify, if known, for which flyscreen model you wish the set-up of the recessed system

Product	recessed kit
Apus B Duo	Duo
Apus B Ghost	Ghost
Apus B 51	51
Lince B Duo	Duo
Lince B Ghost	Ghost
Lince B 51	51

### Flyscreens with retractable box

Product	t	recessed type	Вох	Types
Auriga	brush	retractable box	45	V - L - Double
Moon	Buttons	retractable box	45 - 50	V
Perseo	Buttons	retractable box	50	V catena
Aquila	Buttons	retractable box	45 - 50	L - Double

Please refer to the product datasheets on the following pages for details and optional accessories as well as other flyscreen models that are compatible with recessed installation.







**FASTENING NET** WITH **CO-EXTRUDED SYSTEM** 



Spring-loaded flyscreen with brush and set-up recessed kit

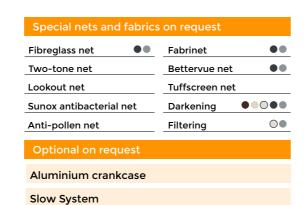
#### STANDARD FEATURES

Grey glass fibre net	
retractable box	
Guides with brush	

#### **VARIANTS**

Ratchet opening for vertical system

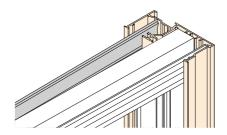
**Apus V Press UP** Pressure-assisted opening for vertical system

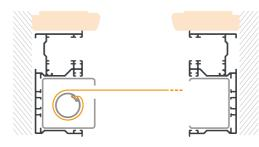


**Lapus Double** 

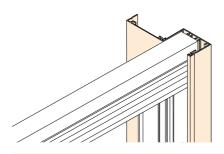
#### **Set-up for recessed system**

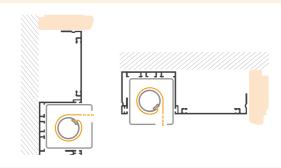
#### Flyscreen with Duo recessed kit





#### Ghost flyscreen with recessed kit





#### Flyscreen with recessed kit 51





#### WHEN ORDERING

Dimensions must be provided in mm, specifying base by height and type of measurement supplied.

**COMPLETED MEASUREMENT:** The flyscreen will be delivered with the same dimensions as ordered ( maximumfootprint).

APUS DUO SPAN MEASUREMENT: the flyscreen will be supplied with increased dimensions in width + 82 mm (41x2) and height equal to the span measurement.

APUS GHOST SPAN MEASUREMENT: the flyscreen will be supplied with increased dimensions in width + 82 mm (41x2) and height + 41 mm.

APUS 57SPAN MEASUREMENT: the flyscreen will be supplied with increased dimensions in width + 82 mm (41x2) and height + 41 mm.

RECOMM	ENDED	DIMENSI	ONS (III)	mm)
•	L/min	H/min	L/max	H/max
Apus	400	500	1600	2500
Lamua	L/min	H/min	L/max	H/max
Lapus	400	500	1400	2600

H/min

500

2800

For double door versions, make sure that each door complies with the recommended single door dimensions. Specify offcentre opening when ordering, if desired. Unless otherwise specified, the flyscreen will be manufactured with the box on the left (inside view).

The flyscreen and guides can

be ordered separately

for recessed system and

accessories (if applicable). E.g. to order a Lap

Full Duo + specify the type of recessed guides are in use.

Apus A (flyscreen only)

The flyscreen model Apus (Apus, Lapus or Lapus Double) set-up for recessed installation will be supplied without a recessed kit. **E.g.** to order only the Apus flyscreen write **Apus-A Duo**.

Apus B (recessed kit only) Only the chosen kit with recessed set-up plus accessories (if applicable) for the chosen Apus model (V, L or Double) will be supplied. recessed kit set-up for Apus, write

Apus Full with recessed kit The flyscreen model Apus (Apus, Lapus or Lapus Double) will be supplied with the chosen kit with set-up

#### Specify box position when ordering

Lapus

LEFT: box on the left (inside view)

800

RIGHT: box on the right (inside view)

H/max


2600

# **Aluminium Colours** / Not in stock

Minimum dimensions may not be combined with maximum dimensions at all times. The recommended dimensions were taken with a standard net. For dimensions that can be created using special fabrics and nets, please consult the company. The warranty is void if applications exceeding the recommended dimensions are requested. For the stock colours of the recessed profiles please refer to the dedicated pages.







**WINDPROOF BUTTONS ON NET EDGE** 



**NET WITH CO-EXTRUDED SYSTEM** 







Spring-loaded flyscreen with windproof buttons and set-up recessed kit

#### STANDARD FEATURES

Welded and riveted grey glass fibre net retractable box Windproof buttons at net edge

#### **VARIANTS**

Ratchet opening for vertical system



Slow System



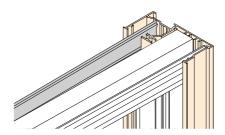


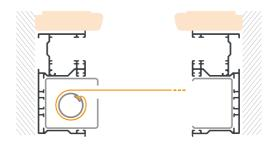


Special nets and fabrics	on request	
Fibreglass net	Fabrinet	••
Two-tone net	Bettervue net	••
Lookout net	Tuffscreen net	
Sunox antibacterial net	Darkening	••••
Anti-pollen net	Filtering	0
Optional on request		
Aluminium crankcase		

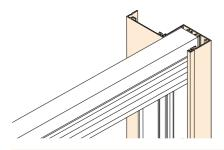
#### **Set-up for recessed system**

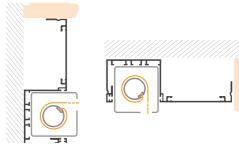
#### Flyscreen with Duo recessed kit

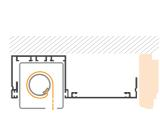




#### Ghost flyscreen with recessed kit







#### Flyscreen with recessed kit 51





#### WHEN ORDERING

Dimensions must be provided in mm, specifying base by height and type of measurement supplied.

COMPLETED MEASUREMENT: The flyscreen will be delivered with the same dimensions as ordered (maximum footprint).

**LINCE DUO SPAN MEASUREMENT:** the flyscreen will be supplied with increased width measurements + 82 mm (41x2) and height equal to the span measurement.

LINCE GHOST SPAN MEASUREMENT: the flyscreen will be supplied with increased width measurements + 82 mm (41x2) and height + 41 mm.

**SPAN MEASUREMENT LINCE 51:** the flyscreen will be supplied with increased dimensions in width + 82 mm (41x2) and height + 41 mm.

RECOMM	1ENDED	DIMENSI	ONS (in	mm)
Harry	L/min	H/min	L/max	H/max
Lince V	400	500	1600	2500
	L/min	H/min	L/max	H/max
Lince L	400	500	1400	2600
Lince L Double	L/min	H/min	L/max	H/max
	800	500	2800	2600

For double door versions, make sure that each door complies with the recommended single door dimensions. Specify offcentre opening when ordering, if desired. Unless otherwise specified, the flyscreen will be manufactured with the box on the left (inside view).

The flyscreen and guides can

installation plus accessories (if applicable). **E.g.** to order a Lince lateral flyscreen with Duo

recessed kit, write Lince **L Full** 

Lince A (flyscreen only) Only the Lince (V, L or Double) flyscreen model chosen

will be supplied without a recessed kit. E.g. to order only a vertical Lince flyscreen write Lince **V-A** + specify the type of recessed guides in use.

Lince B (recessed kit only) Only the chosen recessed kit plus accessories (if any) for the chosen Lince model (V, L or Double) will be supplied. **E.g.** to order only the Duo recessed kit set-up for vertical Lince, write Lince V-B Duo.

be ordered separately

Lince Full with recessed kit It will be supplied with the chosen Lince model (V, L or Double) with the chosen kit set-up for recessed

# **Aluminium Colours** / Not in stock

Minimum dimensions may not be combined with maximum dimensions at all times. The recommended dimensions were taken with a standard net. For dimensions that can be created using special fabrics and nets, please consult the company. The warranty is void if applications exceeding the recommended dimensions are requested. For the stock colours of the recessed profiles please refer to the dedicated pages.







**CO-EXTRUDED SYSTEM** 

# auriga

Vertical spring-loaded flyscreen with brush

#### STANDARD FEATURES

Grey glass fibre net	
Guide with brush	
retractable box	

Rods and accessories



Special nets and fabrics	on request	
Fibreglass net	Fabrinet	••
Two-tone net	Bettervue net	••
Lookout net	Tuffscreen net	
Sunox antibacterial net	Darkening	••••
Anti-pollen net	Filtering	0
Optional on request		
Windproof brush		
Positioning template		
Slow System		
Power lift kit		







#### lauriga / lauriga double

Lateral recessed mounting flyscreen with spring and brush

#### WHEN ORDERING

Dimensions must be provided in mm, specifying base by height and type of measurement supplied.

COMPLETED MEASUREMENT: the flyscreen will be delivered with the same dimensions as those ordered (maximum footprint).

SPAN MEASUREMENT: the flyscreen will be supplied with larger dimensions:

**Auriga:** width + 70 (35X2) mm / height + 47 mm

Lauriga: width + 82 mm / height + 35 mm Lauriga Double: width + 94 mm /

height + 35 mm

RECOMMEN	NDED D	IMENS	IONS (i	n mm)
Auslan	L/min	H/min	L/max	H/max
Auriga	400	500	1800	2400
Lauriga	L/min	H/min	L/max	H/max
	400	500	1500	2600
Lauriga	L/min	H/min	L/max	H/max

500

3000 2600

For double door versions, make sure that each door complies with the recommended single door dimensions. Specify off-centre opening when ordering, if desired. Unless otherwise specified, the flyscreen will be manufactured with the box on the left (inside view).

800

FOOTPRINT (mm)

Aluminium	Colours							/ Not in stock
White 9010	Ivory 1013	Brown 8017 matt	Dark bronze Painted	Grey mix	Brown Copper-red	Walnut 360-70R	Cherry red rough	Chestnut 378-70R
White 9010 matt	Silver 9006 Painted	Bronze Painted	White 9010 soft	Brown mix		Walnut 102-70R	Cherry red natural	Striped Douglas
Grey 7001	Grey 7016 anthracite	Black 9005 matt	Metallised iron grey	Green mix		Medium walnut natural	Renolit clear	Renolit white
Dark brown Painted	Green 6005 matt					Dark walnut natural	Renolit dark	







FASTENING NET WITH CO-EXTRUDED SYSTEM



## moon

Recessed flyscreen with vertical spring-loaded winding mechanism

#### STANDARD FEATURES

Welded and riveted grey glass fibre net
retractable box
Windproof buttons at net edge

#### **VARIANTS**

**Moon Fast**Ratchet opening for vertical system









Special nets and fabrics	on request
Fibreglass net ••	Fabrinet ••
Two-tone net	Bettervue net ••
Lookout net	Tuffscreen net
Sunox antibacterial net	Darkening •••••
Anti-pollen net	Filtering O •
Optional on request	
Slow System	









## persec

Recessed flyscreen with vertical chain winding

#### WHEN ORDERING

Dimensions must be provided in mm, specifying base by height and type of measurement supplied.

**COMPLETED MEASUREMENT:** the flyscreen will be delivered with the same dimensions as those ordered (maximum footprint).

**SPAN MEASUREMENT:** the flyscreen will be supplied with increased measurements:

**Moon 45:** width +70 (35x2) mm, height + 45 mm

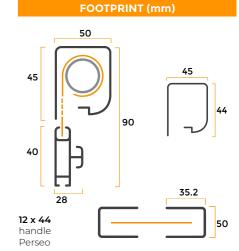
**Moon 50:** width + 70 (35x2) mm, height + 50 mm

**Perseo 50:** width + 70 (35x2) mm, height + 50 mm

When calculating the measurements shown in the table, the thickness in mm of the fastening brackets is not taken into account.

# RECOMMENDED DIMENSIONS (in mm

Maan	L/min	H/min	L/max	H/max
Moon	400	500	1600	2400
_	L/min	H/min	L/max	H/max
Perseo	400	500	1400	2600



#### **Aluminium Colours**



White 9010 Brown mix

Metallised iron grey Green mix

Brown Wal 360 Wal 102

Walnut 360-70R Cherry red rough

Walnut 102-70R Cherry red natural

Medium Walnut natural

Dark walnut natural

Renolit clear

Dark walnut natural

Renolit dark

Minimum dimensions may not be combined with maximum dimensions at all times. The recommended dimensions were taken with a standard net. For dimensions that can be created using special fabrics and nets, please consult the company. The warranty is void if applications exceeding the recommended dimensions are requested.

/ Not in stock









# aquila

Lateral recessed mounting flyscreen with spring and buttons

#### STANDARD FEATURES

Welded and riveted grey glass fibre net

retractable box

Windproof buttons at net edge



Slow System











#### Special nets and fabrics on request Fibreglass net Fabrinet $\bullet \bullet$ $\bullet \, \bullet$ Two-tone net Bettervue net Lookout net Tuffscreen net $\bullet \circ \circ \bullet \circ$ Sunox antibacterial net Darkening Anti-pollen net Filtering Optional on request



aquila double double door

#### WHEN ORDERING

Dimensions must be provided in mm, specifying base by height and type of measurement supplied.

**COMPLETED MEASUREMENT: the** flyscreen will be delivered with the same dimensions as those ordered (maximum footprint).

SPAN MEASUREMENT: the flyscreen will be supplied with increased measurements:

Aquila 45: width + 80 mm/ height + 35 mm

Aquila 50: width + 85 mm/ height + 35 mm.

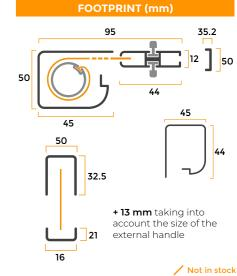
Aquila Double 45: width + 90 mm/ height + 35 mm

Aquila Double 50: width + 100 mm /


#### RECOMMENDED DIMENSIONS (in mm

A!!-	L/min	H/min	L/max	H/max
Aquila	400	500	1500	2500
A	L/min	H/min	L/max	H/max
Aquila Double	800	500	3000	2500

For double door versions, make sure that each door complies with the recommended single door dimensions. Specify off-centre opening when ordering, if desired. Unless otherwise specified, the flyscreen will be manufactured with the box on the left (inside view).



#### **Aluminium Colours**



Raffaello

Minimum dimensions may not be combined with maximum dimensions at all times. The recommended dimensions were taken with a standard net. For dimensions that can be created using special fabrics and nets, please consult the company. The warranty is void if applications exceeding the recommended dimensions are requested.

80





FASTENING NET WITH CO-EXTRUDED SYSTEM



Brushed tracks



Windproof system net No Out



Lateral-sliding windproof flyscreen with retractable guide and recessed kit available in various versions



#### STANDARD FEATURES

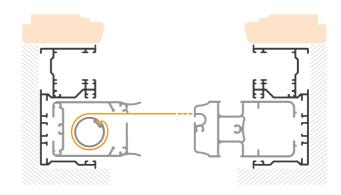
Grey glass fibre net
Wind brush in the tracks
Walk-on floor guide in PVC
Profiles with magnetic attachment
Handle bar stationary in any position
No Out net windproof system

Fibreglass net	Fabrinet
Two-tone net	Bettervue net
Lookout net	Tuffscreen net
Sunox antibacterial net	Darkening ••••
Anti-pollen net	Filtering

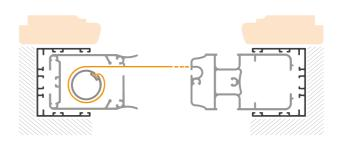
Leather handle

#### **Set-up for recessed system**

#### Flyscreen with Duo recessed kit



#### Flyscreen with recessed kit 51



#### The flyscreen and guides can be ordered separately

#### Mega® complete with recessed kits

The flyscreen will be supplied with the chosen kit with set-up for recessed installation plus accessories (if applicable). E.g. to order a Mega® flyscreen with Duo recessed, write Mega® Full Duo.

Mega® A (flyscreen only)
Only the flyscreen set-up for recessed installation will be supplied, without a recessed kit. E.g. to order only the Mega® flyscreen for recessed mounting write Mega® A + specify the type of recessed guides in use.

Mega® B (recessed kit only)
Only the chosen kit with
recessed set-up plus
accessories (if applicable)
will be supplied.
E.g. to order only the Duo
recessed kit set-up for Mega®,
write Mega® B - Duo.

#### IMPORTANT!

In the case of already installed recessed guides, please specify when ordering. Recessed kits with set-up for Mega® must be equipped with a magnet. In the case of Duo kits, please specify the box side (LEFT or RIGHT internal view)

#### WHEN ORDERING

Dimensions must be provided in mm, specifying base by height and type of measurement supplied.

**COMPLETED MEASUREMENT:** the flyscreen will be supplied in the same size as ordered (maximum footprint).

**SPAN MEASUREMENT:** the product will be supplied with increased dimensions:

Mega Duo: L+82 mm (41x2) / H equal to the span measurement

 $\textbf{Mega 51 - 2 sides:} \ L+82 \ mm \ (41x2) \ / \ H \ equal \ to \ span \ size$ 

#### White accessories

supplied as standard on aluminium colours White 9010.

	L/min	H/min	L/max	H/max
Mega®	400	500	2000	3000
	L/min	H/min	L/max	H/max
Mega® Double	800	500	4000	3000

**IMPORTANT!** The height must exceed the width by at least 10 cm.

For double door versions, make sure that each door complies with the recommended single door dimensions. Specify offcentre opening when ordering, if desired.

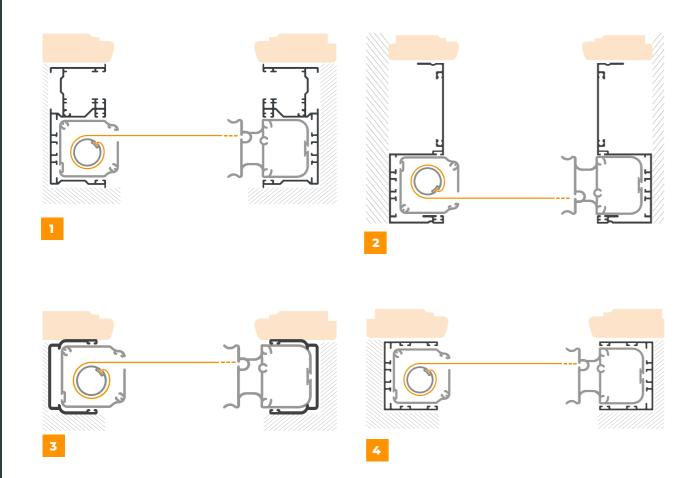
Aluminium Colours

White 9010 Ivory 1013 Brown 8017 matt Dark bronze Painted Copper-red Silver 9006 Painted Painted Soft Brown matt Soft Painted Painted Douglas

Grey 7001 Grey 7016 anthracite Medium walnut natural Dark brown Painted Tough Tough

82

Minimum dimensions may not be combined with maximum dimensions at all times. The recommended dimensions were taken with a standard net. For dimensions that can be created using special fabrics and nets, please consult the company. The warranty is void if applications exceeding the recommended dimensions are requested. For the stock colours of the recessed profiles please refer to the dedicated pages.



# recessed scenipro

Lateral sliding flyscreen with retractable guide with recessed kit available in various versions







#### Scenipro with recessed kit

- 1. Scenipro Duo
- 2. Scenipro Ghost
- 3. Scenipro 50
- 4. Scenipro 51

For the flyscreen characteristics, refer to the dedicated tab.

#### The flyscreen and guides can be ordered separately

#### Scenipro with recessed kit

The flyscreen will be supplied with the chosen kit with set-up for recessed installation plus accessories (if applicable). ssed kit, write **Scenipro Duo.** 

#### Scenipro A (flyscreen only)

Only the flyscreen set-up for recessed installation will be supplied, without a recessed kit. E.g. to order only the Scenipro **Scenipro A** + specify the type of recessed guides

Scenipro B (recessed kit only) Only the chosen kit with recessed set-up plus accessories (if applicable) will be supplied.

E.g. To order only the Duo recessed kit set-up for Scenipro, write Scenipro B - Duo.

Dimensions must be provided in mm, specifying base by height and type of measurement supplied.

#### COMPLETED MEASUREMENT: the

product will be delivered with the same dimensions as those ordered (maximum

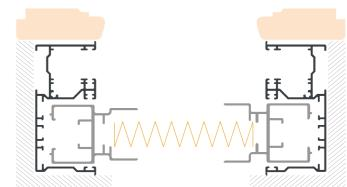
**SPAN MEASUREMENT:** the product will be supplied with increased dimensions:

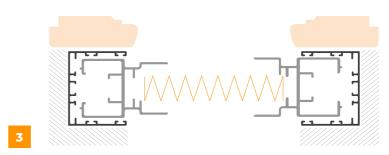
Scenipro Duo: L + 82 mm (41x2) / H equal to the span measurement

Scenipro Ghost: L + 82 mm (41x2) /

**Scenipro 50:** L + 76 mm / H + 38 mm **Scenipro 51:** L + 82 mm (41x2) / H + 41 mm

In the case of already installed recessed guides, please specify when ordering.





# recessed plissè

Pleated lateral-sliding flyscreen and retractable guide with recessed kit available in various versions









#### Plissè with recessed kit

1. Plissè Ghost

2. Plissè Duo

3. Plissè 51

For the flyscreen characteristics, refer to the dedicated tab.

# The flyscreen and guides can be ordered separately

#### Plissè with recessed kit

The flyscreen will be supplied with the chosen kit with set-up for recessed installation plus accessories (if applicable). E.g. to order a Plissè flyscreen recessed kit, write Plissè Duo.

Plissè A (flyscreen only) Only the flyscreen set-up for recessed

installation will be supplied, without a recessed kit. E.g. to order only Plisse flyscreen for recessed installation write **Plissè A** + specify the type of recessed guides in use.

Plissè B (recessed kit only)

Only the chosen kit with recessed set-up plus accessories (if applicable) will be supplied.

**E.g.** to order only the Duo recessed kit set-up for Plissè, write **Plissè B - Duo**.

Dimensions must be provided in mm, specifying base by height and type of measurement supplied.

#### **COMPLETED MEASUREMENT:** the

product will be delivered with the same dimensions as those ordered (maximum

**SPAN MEASUREMENT:** the product will be supplied with increased dimensions:

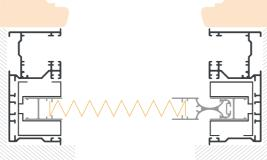
Plissè Ghost: L + 82 mm (41x2) /

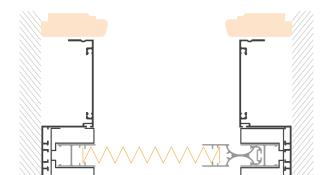
Plissè Duo: L + 82 mm (41x2) / H equal to the span measurement

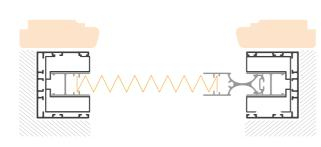
**Plissè 51:** L + 82 mm (41x2) / H + 60 mm

In the case of already installed recessed guides, please specify when ordering.











ecessed systems



# recessed Colomba

Friction-control and space-saving pleated flyscreen with recessed kit available in various versions



#### Colomba with recessed kit

- 1. Colomba with adapter
- 2. Colomba Duo with adapter
- 3. Ghost Colomba with adapter
- 4. Colomba 51 with adapter

For the flyscreen characteristics, refer to the dedicated tab.



## Colomba with recessed kit

The flyscreen will be supplied with the chosen kit with set-up for recessed installation plus accessories (if applicable). E.g. to order Colomba flyscreen with Duo recessed kit, write Colomba Duo.

#### Colomba A (flyscreen only)

Only the flyscreen set-up for recessed installation will be supplied, without a recessed kit. **E.g.** to order only a Plissè flyscreen for recessed installation write **Colomba A** + specify the type of recessed guides

#### **Colomba B** (recessed kit only) Only the chosen kit with recessed set-up plus accessories (if applicable) will be

supplied.

E.g. to order only the Duo recessed mounting kit set-up for Colomba, write Colomba B - Duo.

# Dimensions must be provided in mm, specifying base by height and type of

# measurement supplied. COMPLETED MEASUREMENT: the

product will be delivered with the same dimensions as those ordered (maximum footprint).

**SPAN MEASUREMENT:** the product will be supplied with increased dimensions:

#### Colomba with adapter:

L + 70 mm (35x2) / H + 35 mm

#### Colomba Duo with adapter:

L + 82 mm (41x2) / H equal to the span

#### Ghost Colomba with adapter:

L + 82 mm (41x2) / H + 41 mm

#### Colomba 51 with adapter:

L + 82 mm (41x2) / H + 41 mm

#### IMPORTANT!

In the case of already installed recessed guides, please specify when ordering.

# The flyscreen and guides can be ordered separately

#### Full

#### Flyscreen with recessed kit

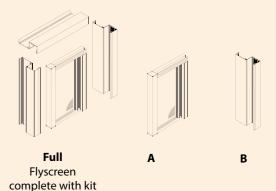
The flyscreen model will be supplied with the chosen kit plus accessories (if applicable).

#### A (flyscreen only)

The chosen flyscreen model will be supplied ready for recessed mounting, but without a recessed kit. In the case of version A, it is advisable to specify which recessed kit set-up is preferred or whether guides are already in use.

#### **B** (recessed kit only)

Only the chosen kit with recessed set-up plus accessories (if applicable) will be supplied. If known, you should specify for which model of flyscreen you wish to set up the recessed system.



#### Flyscreens with recessed kit of your choice

Product	Flyscreen	recessed kit included
Mega® complete with Duo kit	Mega®	Duo
Mega® complete with Kit 51	<b>Mega</b> ®	51
Plissè complete with Ghost Kit	Plissè	Ghost
Plissè complete with Duo Kit	Plissè	Duo

# Only flyscreens set-up for the recessed kit, supplied without kit (if known, please specify which recessed kit you wish the set-up or if guides are already in use

Product	Flyscreen		
Mega® A Duo	Mega®		
Mega® A 51	Mega®		
Plissè A Ghost	Plissè		
Plissè A Duo	Plissè		

#### Recessed kit only (specify, if known, for which flyscreen model you wish the set-up of the recessed system

Product	recessed kit		
Mega® B Duo	Duo		
Mega® B 51	51		
Plissè B Ghost	Ghost		
Plissè B Duo	Duo		

# rigid panel line



**90 sagittario** fixed panel

**92 capricorno** hinged door

94 freccia/freccia slide flyscreen with up-and-down panels and sliding mechanism





# sagittario

Fixed panel flyscreen

#### STANDARD FEATURES

Natural aluminium net
Single profile
High wind resistance

#### **INSTALLATION VARIANTS**

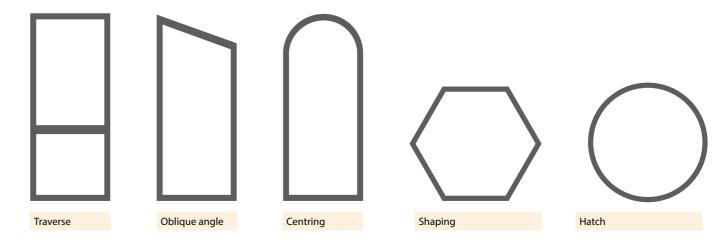
• fastening with screw and hole in corners

#### **ON REQUEST**

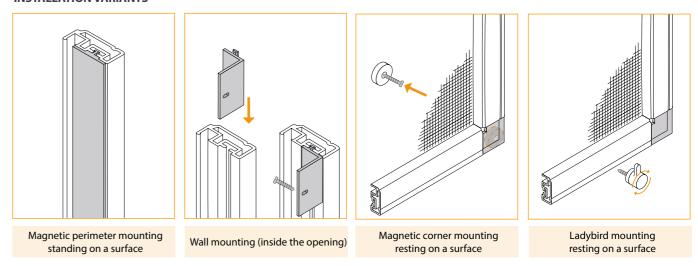
- wall mounting
- ladybird mounting
- magnetic corner
- magnetic perimeter

Special nets and fabrics on request				
Aluminium net	••	Petscreen	••	
Stainless steel net		Fabrinet	••	
Cristal Cloth		Fibre nets		
Filtering	0	Darkening	••••	

Optional on request	
Traverse	Oblique angle
Centring	Shaping
Hatch	



#### INSTALLATION VARIANTS



#### WHEN ORDERING

Dimensions must be provided in mm, specifying base by height and type of measurement supplied.

**COMPLETED MEASUREMENT:** the flyscreen will be delivered with the same dimensions as those ordered (maximum footprint).

**SPAN MEASUREMENT:** the flyscreen will be supplied with 2 mm less on the base and height than the opening dimensions.



#### RECOMMENDED DIMENSIONS (in mm)

C!!	L/min	H/min	L/max	H/max
Sagittario	130	130	1400	2200

For centred and hatch variants or special shapes, please send us a template.

Specify internal view for shaped or oblique corner variants.

If both sides exceed 1760 mm, only glass fibre net may be applied.

#### FOOTPRINT (mm)



**13.4 mm** in the version with magnetic perimeter

**38 mm taking** into account the footprint of the wall-mounting accessory







# capricorno

Flyscreen with hinged door

#### **STANDARD FEATURES**

Natural aluminium net
Z-frame
Traverse height 90 cm
Side registers

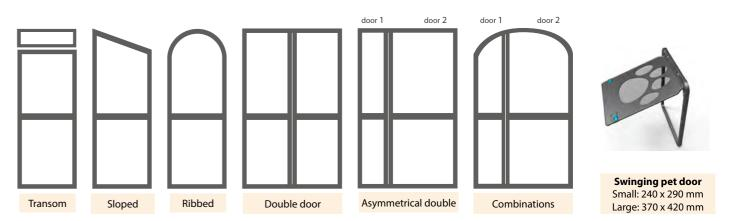
#### **VARIANTS**

L-frame

4-sided frame

Special nets and fabrics on request					
Aluminium net		Petscreen	••		
Stainless steel net		Fabrinet	••		
Cristal Cloth		Fibre nets			
Filtering	0	Darkening	••••		

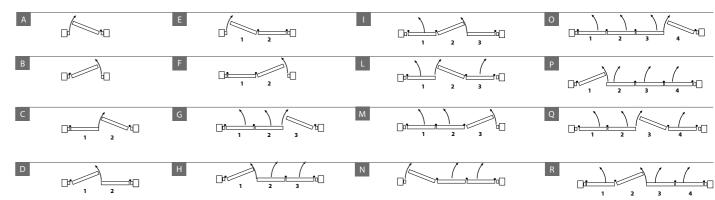
Optional on request	
Swinging pet door	Asymmetrical Doors
Centring	Fixed transom
Choice of traverse height	Door closing hinge
Plexiglass inserts / polycarbonate	Saloon zip



For the asymmetrical door, after specifying the version, please specify the number of the door in question and the dimensions. E.g. Door 1 L 500 mm - Door 2 L 800 mm

For non-standard doors, it may be necessary to provide a cutting template to the company.

#### OPENING TYPE - INTERNAL VIEW



#### WHEN ORDERING

Dimensions must be provided in mm, specifying base by height and type of measurement supplied.

**COMPLETED MEASUREMENT:** the flyscreen will be delivered with the same dimensions as those ordered (maximum footprint).

**SPAN MEASUREMENT:** the flyscreen will be supplied with 2 mm less on the base and height than the opening dimensions.

Specify the type of opening when ordering, reporting the corresponding letter according to the diagram.

RECOMMENDED DIMENSIONS (in mm)								
Capricorno	L/min	H/min	L/max	H/max				
1 door	400	500	1000	2600				
Capricorno	L/min	H/min	L/max	H/max				

500 2000 2600

800

#### FOOTPRINT (mm)



**47 mm** taking into account the footprint of the hinges

# 





#### arrow

Up-down fixed panel flyscreen

#### **STANDARD FEATURES**

Natural aluminium net

Maximum footprint 26 mm

Recessed tray handle

#### **VARIANTS**

#### **Arrow Slide**

Lateral flyscreen with sliding fixed panels



Special nets and fabrics on request								
Aluminium net	••	Petscreen	••					
Stainless steel net		Fabrinet	••					
Cristal Cloth		Fibre nets						
Filtering	0	Darkening	••••					

#### Optional on request

Lowered guide 7 mm in silver colour for Arrow

Traverse

3-way rail (for 3 doors)

2-way or 3-way compensator (for 3 doors)



#### slide arrow

Sliding fixed panel flyscreen





Lowered guide





#### **Lock types Arrow Slide 4 doors**

- A STANDARD The doors are arranged in a chequered pattern and close overlapping.
- B ON REQUEST The two central doors close frontally with a magnet.

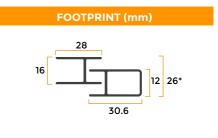
#### WHEN ORDERING

Dimensions must be provided in mm, specifying base by height and type of measurement supplied.

**COMPLETED MEASUREMENT:** the flyscreen will be delivered with the same dimensions as those ordered (maximum footprint).

**SPAN MEASUREMENT:** the flyscreen will be supplied with 2 mm less on the base and height than the opening dimensions.

RECOMME	NDED D	IMENS	IONS (I	n mm)
<b>4</b>	L/min	H/min	L/max	H/max
Arrow	400	500	1400	1600
	L/min	H/min	L/max	H/max
Arrow Slide	800	500	2500	2500
Arrow Slide	L/min	H/min	L/max	H/max
with traverse	400	500	2600	2500



\*40 mm considering a 3-way rail version



# extras

# 98 smart home and home automation 100 motorised flyscreens 102 taking measurements 102 glossary of accessories and options 103 showcase tools 104 nets and sheets 106 aluminium colour palette 110 fastening profiles and tubulars













Features	
WiFi 2.4GHz	iOS compatible
Max. 30 motors	Android compatible
Max. 20 timers	Two-way radio control
Max 20 scenes	Unidirectional radio control
Max 20 rooms	USB cable included
Dimensions	177 x 125 x 30 mm approx.



\*Connector --- Motor That Talks Back

# domus hub

Domus Hub creates a connection via the home WiFi router and allows the user to control the motorised window accessories through a special smartphone app.

It also interacts with Amazon's Alexa and Google's Assistant and allows the connection with other iOT products.

The RS485 interface offers an additional integration option for automation systems offered by third-party.



99 98



# aries moto

Vertical flyscreen with motorised brush

#### STANDARD FEATURES

Grey glass fibre net

Lateral guide with windproof brush

Net fastening with co-extruded system

Right hand side radio tube motor

**RECOMMENDED DIMENSIONS (in mm)** 

	L/min	H/min	L/max	H/max
ries Moto	440	500	1600	2400



# auriga moto

Motorised vertical flyscreen with set-up for recessed installation

#### STANDARD FEATURES

Grey glass fibre net

Lateral guide with windproof brush

Radio tube motor

retractable box

#### **RECOMMENDED DIMENSIONS (in mm)**

A	L/min	H/min	L/max	H/max
Auriga Moto	450	500	1800	2400





Motorised flyscreen with vertical winding and windproof zip for large dimensions

#### STANDARD FEATURES

High-strength Tuffscreen net

Lateral guide with zip system

Radio tube motor

Motor with mechanical limit switch

#### RECOMMENDED DIMENSIONS (in mm)

Over® V 83	L/min	H/min	L/max	H/max		
motor	670	700	2800	2400		
Over® V 103	L/min	H/min	L/max	H/max		
motor	820	700	4500	3000		



# scenipro moto

Lateral winding flyscreen with motorised retractable guide

#### STANDARD FEATURES

Grey glass fibre net

Barrier-free retractable guide

Fluorescent track

Openable box

#### RECOMMENDED DIMENSIONS (in mm)

	L/min	H/min	L/max	H/ma
Scenipro Moto	600	800	2000	3000

Contact the company for available automation systems

#### taking measurements

Taking measurements is a very simple but fundamental operation. A correct measurement makes it possible to optimise the production and installation of the flyscreen as well as to detect any out-of-square situations and thus choose the most suitable model for the opening.

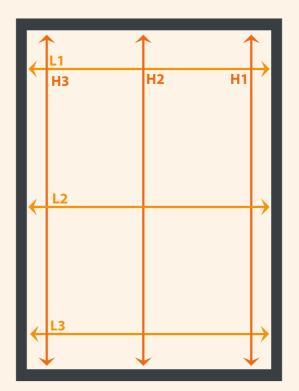
The **completed measurement** represents the precise dimensions the manufactured item will have.

The **span measurement** is the accurate measurement of the window/door opening and to calculate it, it is necessary to measure the following:

- the span height of the flyscreen, meaning the distance between the lower and upper wall, both on the right and on the left side.
- the width of the flyscreen, that is the distance between the right and left wall, both top and bottom

Take the measurements in several points.

If there are any differences write down the lowest.



#### glossary of accessories and options

#### Controlled opening

The handle bar stops in any position, allowing the opening to be controlled as needed, providing maximum freedom in the use of the flyscreen.

#### Carte

Closing profile for use when the installation of the flyscreen or part of the fitting is not to be completed.

#### Spring/chain control

The chain is used for opening and closing, while the spring is used to keep the net always in tension to prevent it from slipping out of the lateral guides.

#### Positioning template

A template used as a guide for drilling and fastening of the profiles in the brush versions.

#### Retractable guide

A low track guide which, when the flyscreen is opened, flows into the profiles, leaving the passageway free.

#### One-piece guide

A single guide with two seats or functions.

#### Telescopic guide

A guide to compensate for any out-of-square situation in the opening.

#### Fast System

Ratchet opening and closing system that allows coupling and uncoupling via a push-button handle.

#### Slow System

The Slow System slows down the winding of the net in the box, eliminating annoying noise and making the movement safer and smoother without the need to fully control the drive.

#### Windproof brush

Inserted in the guides, it provides better stability and improves grip in the closed position.

#### Adjustable feet

Ideal to compensate for any out-of-square situation in height and to facilitate hooking and unhooking of the flyscreen.

#### Press up

Flyscreen opening and closing system that allows easy activation by exerting a slight pressure on the handle bar

# display and promotional tools



#### tower

A compact display case with pre-selected product samples housed in an elegantly shaped and minimalistic aluminium frame. The wheels at the base facilitate positioning in small spaces in the showcase area, moving and viewing the products on display.

#### **Dimensions**

620 x 2100 x 620 cm

#### **Products**


- · Mega® with standard grey fibre net
- · Aries with caps, adjustable feet and Slow system
- · Caries with standard black fibre net
- · Laries with power lift kit, Slow system and Sunox net
- · Tara Press Up with Bettervue net
- · Leo with standard grey fibre net
- · Idra with Look Out net
- · Coloma L with grey pleated net
- · Colomba V with pleated darkening drape
- Capricorno with aluminium net and polycarbonate insert



#### only

Compact sample allowing the display of 1 product of your choice housed in a standard aluminium frame.

**Dimensions:** 430 x 575 x100 mm



Fibreglass net



Two-tone fibreglass net




Fabrinet - PVC coated polyester net



Bettervue net high visibility



High-strength Tuffscreen net



Sunox nets antibacterial



Anti-pollen net



Sturdy Net for Oltre® L

#### **Drapes and fabrics**



Filtering drape



Lookout fibreglass net

Darkening drape 




Telo drape

Petscreen 

#### Wire nets



Natural aluminium net



Aluminium net



Stainless steel net




Istituto Giordano is a leading technical agency in Product Testing, Certification, Research and Design.

#### IMPORTANT!

Special drapes and nets are compatible with certain models, please contact the company for more information. The darkening and filter drapes are for indoor use.

#### **Pleated nets**



#### STANDARD BLACK

15 mm fold 20 mm fold







WHITE



**IVORY** 







**DARKENING DRAPES** 

15 mm fold





GREEN







**FILTERING DRAPES** 15 mm fold









#### Ral



White 9010



Ivory 1013



Painted silver 9006



Painted bronze



Dark brown Painted



Grey 7001



Grey 7016 anthracite

Brown 8017

matt



Black 9005 matt



Green 6005 matt



White 9010 matt



Grey mix



Brown mix



Green mix



Iron grey metallised



Dark bronze Painted

#### **Copper-red**



Copper brown

#### **Wood Effect**



Walnut 360-70R



Walnut 102-70R





Dark natural walnut



Rough cherry



Natural cherry



Renolit light



Renolit dark



Chestnut 378-70R



**Striped Douglas** 



Renolit white



White 9010 soft

	Sincropliss / Colomba	Picoplis/Picoscenica	Plissè	Aries / Laries / Caries	Ara/Idra/Leo/Tara Press Up Piuma®	Меда®	Scenipro	Oltre® V/Oltre® L	Lince/ Moon/Perseo Aquila/Apus	Auriga	Arrow	Capricorno	Sagittario
White 9010	•	<b>♦</b>	<b>♦</b>	•	<b>•</b>	<b>\</b>	•	•	<b>♦</b>	<b>♦</b>	•	<b>♦</b>	•
Ivory 1013	•	•	•	<b>♦</b>	•	•	•	0	•	•	•	<b>♦</b>	•
Grey 7001	•	0	<b>\</b>	<b>•</b>	<b>•</b>	<b>*</b>	0	0	0	0	0	0	<b>•</b>
Brown 8017 matt	•	•	•	<b>♦</b>	<b>•</b>	•	•	0	<b>♦</b>	•	•	<b>♦</b>	•
Green 6005 matt	<b>♦</b>	0	<b>♦</b>	<b>\</b>	•	<b>•</b>	<b>*</b>	0	0	0	<b>*</b>	•	<b>*</b>
Black 9005 matt	<b>*</b>	0	<b>*</b>	<b>\</b>	•	•	•	0	0	0	<b>*</b>	•	•
Dark brown	<b>\</b>	0	<b>\</b>	<b>•</b>	•	<b>*</b>	0	0	0	0	0	<b>*</b>	•
Painted bronze	<b>*</b>	<b>•</b>	<b>•</b>	<b>\</b>	•	<b>*</b>	<b>•</b>	0	0	0	<b>\</b>	<b>•</b>	•
Silver painted 9006	<b>*</b>	<b>\</b>	<b>\</b>	<b>\</b>	<b>*</b>	•	<b>*</b>	0	0	0	•	•	•
Anthracite grey 7016	<b>*</b>	0	0	<b>\</b>	0	•	<b>*</b>	0	0	0	0	0	•
White 9010 matt	<b>\</b>	0	0	<b>\</b>	0	•	<b>*</b>	0	0	0	0	0	•
White 9010 soft	<b>\</b>	0	0	<b>\</b>	0	<b>*</b>	<b>*</b>	0	0	0	0	0	•
Iron metal grey.	0	0	<b>•</b>	<b>•</b>	<b>•</b>	0	0	0	0	0	0	0	•
Dark bronze painted	<b>\</b>	0	0	<b>\</b>	<b>•</b>	<b>\</b>	<b>•</b>	0	0	0	0	0	•
Green mix	<b>\</b>	<b>\</b>	<b>\</b>	<b>•</b>	<b>\</b>	<b>*</b>	<b>*</b>	0	0	0	•	<b>\</b>	•
Brown mix	<b>•</b>	<b>\</b>	<b>•</b>	<b>•</b>	<b>•</b>	<b>\</b>	<b>•</b>	0	0	0	<b>\</b>	<b>*</b>	•
Grey mix	<b>\</b>	<b>\</b>	<b>\</b>	<b>•</b>	<b>•</b>	<b>*</b>	<b>•</b>	0	0	0	<b>*</b>	<b>\</b>	•
Copper brown	<b>*</b>	<b>*</b>	<b>*</b>	<b>•</b>	<b>•</b>	<b>*</b>	<b>*</b>	0	0	0	<b>*</b>	<b>*</b>	•
Walnut 360 - 70R	<b>*</b>	0	<b>•</b>	<b>♦</b>	•	<b>*</b>	0	0	0	0	0	0	•
Walnut 102 - 70R	<b>•</b>	0	•	•	<b>•</b>	<b>•</b>	<b>•</b>	0	0	0	<b>•</b>	<b>*</b>	<b>•</b>
Medium natural walnut	0	0	<b>♦</b>	0	<b>*</b>	0	0	0	0	0	0	0	<b>•</b>
Dark natural walnut	<b>\</b>	0	<b>♦</b>	<b>♦</b>	•	•	0	0	0	0	•	0	•
Rough cherry	•	0	<b>♦</b>	<b>♦</b>	•	•	•	0	0	0	<b>•</b>	•	•
Natural cherry	•	0	<b>♦</b>	•	<b>•</b>	<b>*</b>	0	0	0	0	•	0	•
Striped Douglas	<b>♦</b>	0	<b>\</b>	<b>*</b>	•	<b>•</b>	0	0	0	0	0	0	•
Renolit light	<b>♦</b>	<b>\</b>	<b>♦</b>	<b>♦</b>	<b>*</b>	<b>♦</b>	<b>*</b>	0	•	0	<b>♦</b>	<b>\</b>	<b>•</b>
Renolit dark	<b>♦</b>	•	<b>♦</b>	<b>♦</b>	•	•	•	0	•	0	<b>♦</b>	•	<b>•</b>
Renolit white	<b>♦</b>	0	0	•	•	<b>\</b>	0	0	0	0	0	0	<b>•</b>
Chestnut 378 - 70R	•	0	<b>♦</b>	<b>•</b>	<b>•</b>	<b>*</b>	0	0	0	0	0	0	•

#### **Plastic elements**






<sup>\*</sup> top cover only.

For models not mentioned in the table, accessories are only available in standard colour e.g. black. Unless specified in the order, the standard accessories will be black.

# fastening profiles and tubulars

# front fastening

Profile for front fastening of the insect screen







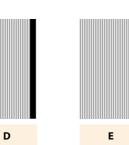















Please specify type when ordering.


Available color in stock

White 9010

013

Brown 8017 matt

# tubular



Profiles for shimming flyscreens or creating the sidewall, if missing.



For other sizes or colours please contact the company



#### **GENERAL TERMS AND CONDITIONS OF SALE**

#### 1. Premises and Scope

1.1 These General Terms and Conditions of Sale (GTCS) apply to all purchase orders of flyscreens and/or other custom-made items and/or products marketed according to the instructions provided by the Customer, sent in compliance with what is specified in point 3. below, and form an integral and substantial part of the contracts entered into between the Customer and EFFEZETA SYSTEM SRL.

1.2 In the event of a conflict between these General Terms and Conditions and the terms and conditions agreed in writing for the individual sale and set out in the confirmation email sent by EFFEZETA SYSTEMS SRL, the latter shall prevail.

1.3 For the purpose of these General Terms and Conditions, the term "Customer" shall mean the person, identified by the data entered upon acceptance of these General Terms and Conditions, who requests, orders and purchases the product subject matter of the contract.

1.4 For any clarifications regarding these GTCS, the characteristics of the products, specific conditions and anything else, the Customer is invited to contact EFFEZETA SYSTEM SRL directly as detailed below.

 $1.5\, The\, version\, of\, these\, GTCS\, currently\, in\, force\, is\, always\, available\, at\, www.effezetasystem.com.$ 

#### 2. Prices and terms of payment

2.1 The Prices of the Products are those in the price list valid at the time of delivery and are exclusive of VAT, and shipped ex works. Taxes, duties, shipping, insurance, installation, end-user training, after-sales service, etc. are not included in the prices, unless expressly quoted separately.

2.2 Payment shall be made on the terms and in the manner set out in the invoice. Direct remittances must be made by bank transfer, bank draft or cash.

2.2 Payment shall be made on the terms and in the manner set out in the invoice. Direct remittances must be made by bank transfer, bank draft or cash. The goods remain the exclusive property of the Company until full and final payment has been made. Payment may not be suspended or delayed for any reason whatsoever. In the event that the Buyer fails to pay according to the terms and in the manner stated on the invoice, in addition to the bank charges, the outstanding handling fee of EUR 15.00 and interest on arrears shall be charged, in addition to the applicable interest rate in force. During the transaction period from non-payment to invoice settlement, the Company shall suspend and/or cancel any orders and/or deliveries in progress and block the Buyer from placing new orders. Once the balance has been paid and following the above, the Company may, at its own discretion, request advances on payments or a security deposit. If the Buyer's business is takes place in a manner that is not in compliance with the ordinary course of business, by which is meant, without limitation, the issuance of seizure orders or liens, or when insolvency proceedings have occurred or are pending, the Company shall have the right to request any pending payment immediately due and payable. The purchaser has no right to set-off, retain or reduce the amounts due unless its claim to do so has been permanently upheld in court.

#### 3. Orders and quotes

3.1 Orders must be placed in writing, by fax or e-mail, using the order form available in the Download section of our website. For telephone orders, the Company is not liable for any errors. Orders must detail the order number, an exact list of the goods ordered with possible reference to their product code, their quantity, measurements, unit and total price, destination address and any further instructions for delivery. In the case of measurements received without specification as to whether they are completed measurements or span measurements, the Company will automatically consider them as completed measurements, unless otherwise specified in the price list. The information detailed in our catalogues or advertising brochures, such as technical characteristics of products or components, dimensions, assembly diagrams, colours, etc., is purely indicative, due to the technical specifications and technological evolution of the company's products. Binding data may be provided from time to time and upon specific request of the same. In order to improve the quality of the product, the Company reserves the right to modify it without prior notice and even after acceptance of the order.

3.2 If the order is preceded by a quote by the Seller, the quote shall be valid for a maximum duration of 30 days, unless otherwise stated. The contract of sale shall in any case be deemed entered into upon confirmation of the order by the Seller. The Purchaser must check that the master data is correct and, if there is an error, report it promptly. Otherwise, the Seller shall not be jointly and severally liable as provided in Art. 41 Presidential Decree 26/10/72, No. 633.

3.3 The Company reserves the right to accept order modifications or cancellations depending on the progress of the order. Any changes must be notified promptly within the day of the order and no later than 24 hours after the order is placed. If no notification is received within 24 hours, the order will be considered confirmed and processed. Therefore, the company will not be able to accept claims regarding products that do not comply with the requirements and will be held harmless of any liability. In any case, changes to or cancellation of the order not notified in writing shall not be accepted.

#### 4. Methods of delivery/shipping

4.1 The Company shall deliver the products to its customers, using a carrier it trusts, or directly if the place of delivery falls within the areas covered by the Company's delivery service.

4.2 EFFEZETA SYSTEM shall not be liable for non-delivery or delayed delivery if this is due to force majeure such as - purely by way of example - strikes, public authority measures, rationing or shortages of energy or raw materials, transport difficulties, fires or floods.

4.3 In the cases provided for in the preceding paragraph, the customer shall not be entitled to any compensation, indemnity or discount for any reason whatsoever.

#### 5. Acceptance and/or return of products

5.1 All products shall be deemed accepted at the time of delivery, subject to the purchaser's right to report defects or non-conformities in the product. This shall be reported IN WRITING and with specific reasons included or the claim shall be void. If delivery is by carrier, check the quantity and packaging of the products and note any differences in the transport document, accepting with reservation. The so-called 'ad nutum' withdrawal is forbidden. Upon prompt notification of the defect or non-conformity, the Company shall, in consultation with the customer, replace the defective products or refund the price. The disputed goods shall be delivered to the Company no later than 7 days from the date of receipt of the claim report for the necessary verifications. The Company is entitled to test the products upon their return and to charge the customer for any costs incurred in the event of an unfounded claim.

#### 6. Warrant

6.1 The seller warrants that the products are free from defects and in compliance with the technical manufacturing specifications. The warranty is for free replacement and/or repair of parts with manufacturing defects. Not covered by the warranty: replacement of drapes worn out by the weather or damaged by third parties. The warranty is excluded for: damage during transport, poor storage, tampering, faulty assembly, inexperience of use, exceeding the performance limits, as well as for all other causes that are not the direct fault of the Seller and if the consequences result from incorrect or incomplete information provided in the order. The warranty is voided automatically when, without the seller's authorisation, repairs or modifications of any kind are made. In such a case, the Seller shall be held harmless from any civil and criminal liability, and the warranty shall be voided. The statutory warranty periods are peremptory and apply even if the material is not used. Material that is deemed to be defective shall be sent, with prior notice to the Company, carriage paid. The Company shall issue a return authorisation and the replaced material shall remain the property of the Company.


#### 7. Compensation for damage

7.1 For production errors of the goods, defects of the same, as well as their malfunctioning in relation to the agreed purpose of use, for which, in any case, the liability of the Company shall be ascertained, the reproduction and return of the same goods identical in quantity and quality (kind and type), free of any defects and fully functional, shall be recognised exclusively. Therefore, all other costs incurred, such as, for example, dismantling, reassembly, manhours, travel time, transport charges, etc., as well as any other direct or indirect compensation are excluded.

#### 8. Intellectual and Industrial Property

8.1 The Company reserves all rights to all content (texts, images, etc.) appearing in its printed material and on the website. Such content may only be used by third parties with prior written consent. The customer acknowledges the validity of any exclusive rights arising from the Company's intellectual and industrial property rights.

For any disputes that may arise the jurisdiction is hereby waived in favour of the Court of Santa Maria Capua Vetere.



#### **Effezeta System**

#### **CASERTA**

Stradisi Hamlet 81017 - S. Angelo d'Alife, CE + 39 0823 228358 + 39 366 7418951 Fax 0823 914258

#### ROM

Via di Cervara, 129 00155 Rome RM

#### MILA

Via Giuseppe di Vittorio, 7 20060 - Liscate, MI

#### DUBA

48 Burj Gate, 10th Floor, room 1001 Downtown - Dubai - UAE tel: +971 4 3216260

#### Info

info@effezetasystem.com

www.effezetasystem.com





#### Web version June 2022

The technical diagrams in this catalogue are indicative. The company reserves the right to make changes at any time and without prior notice. We are not liable for damages caused by improper use or improper installation.

The best colours in our colour palette have been shown. The colours replicated may be subject to variations due to production batches and typographic fidelity.